





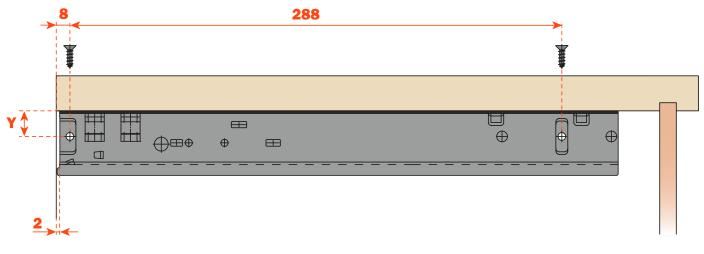
The Shelf runner for pull-out shelves with fixing on the bottom can be used in various contexts as kitchens, display stands for shops, living room and office furniture. This runner enables shelves to slide forward for easy access.

It is available with full-extension, all lengths, with Push opening for handle-less furniture and with Smove decelerated closing.



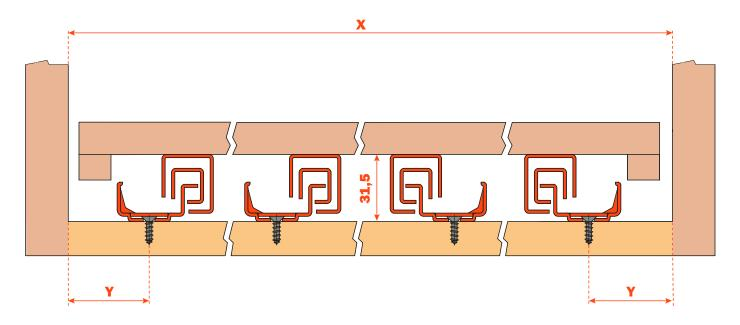
Plan view - Full-extension

350 - 600





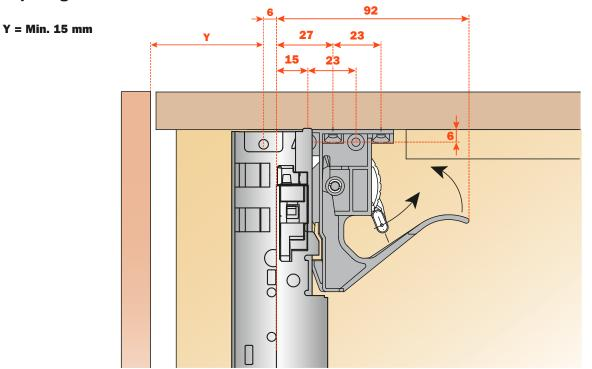
With very large shelves, it is possible to increase the number of runners, in order to improve the load capacity and the stability of the shelf.



Y = Min. 15 mm

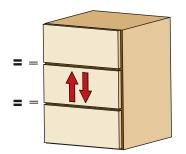
Shelf - Clip

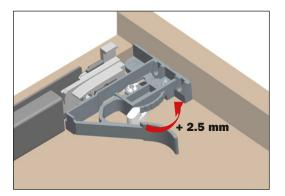
Clip fixing



Shelf adjustment

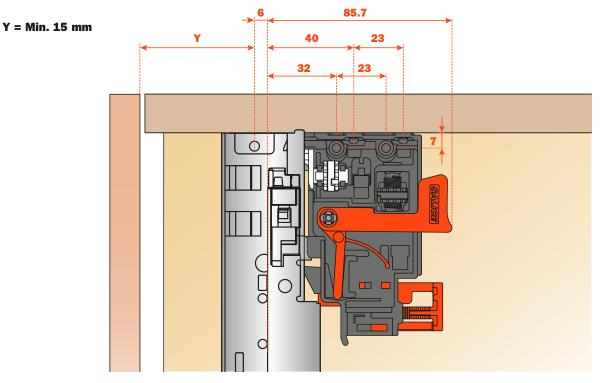
Shelf height adjustment (+ 2,5 mm) using the lever indicated





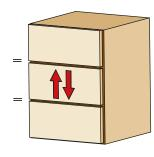
Shelf - 3 way adjustable clip

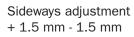
Clip fixing



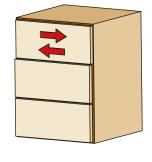
Shelf adjustment

Height adjustment + 2.5 mm

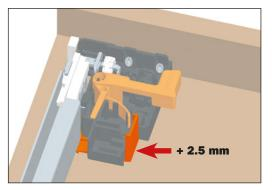


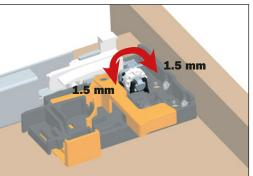


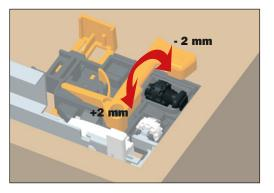
Depth adjustment + 2 mm - 2 mm





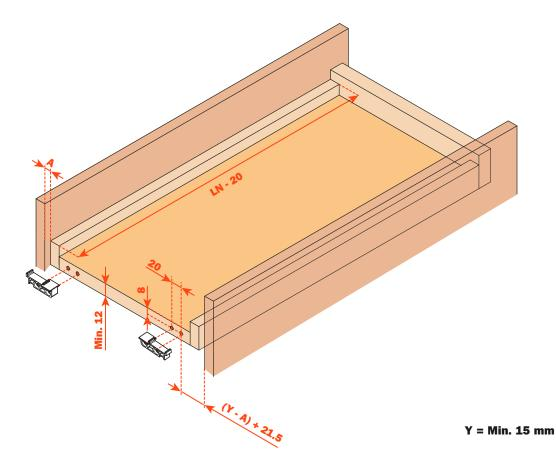






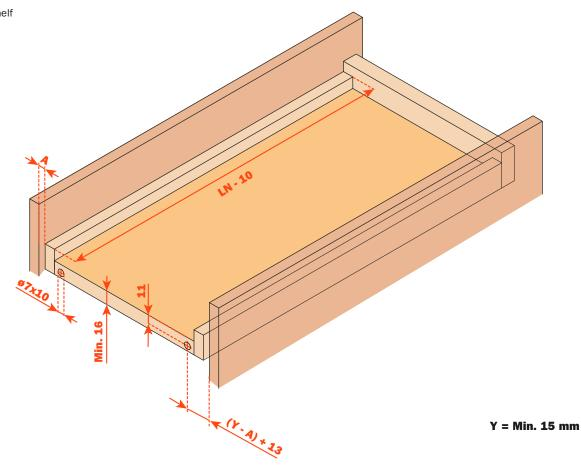
Fixing on the pull-out shelf with a minimum thickness of 12 mm

Rear fixing on shelf



Fixing on the pull-out shelf with a minimum thickness of 16 mm

Rear fixing on shelf



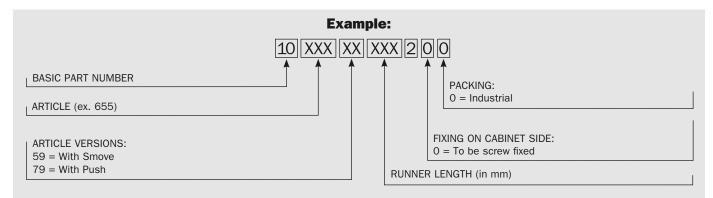
Boxes = 20 pairs

Pallets:

FULL EXTENSION		
ARTICLE	LENGTH	PACKING
65579 PUSH	from 350 to 400	400 prs
65579 PUSH	from 450 to 600	320 prs
65559 SMOVE	from 350 to 400	300 prs
65559 SMOVE	from 450 to 600	280 prs




Part number composition - runners



1 0 710 00 010 1 0 0 Shelf clip

Packing = 100 pairs

1 0 750 00 010 1 0 0 Shelf with 3 way adjustable clip. Packing = **100** pairs



825650000 Support for the rear hook




Industrial packing = 200 pcs.

With shelves of reduced thickness, min.12 mm, the runner can be used together with the support for the rear hook, thus eliminating the need for the rear hole in the shelf.

AROSXXY

The shelf is held at the maximum opening position by means of a rear-fixed bracket and a magnet.

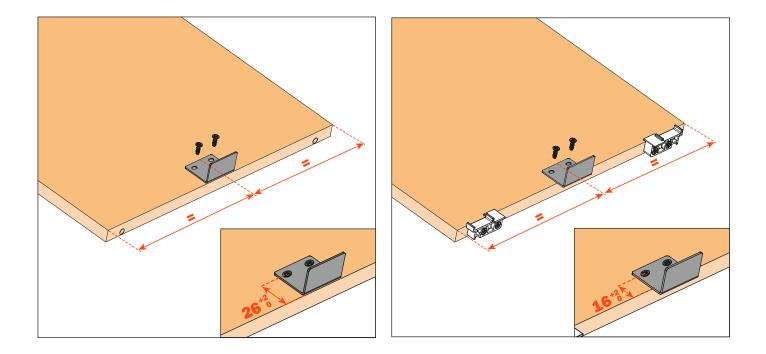
Packing = 20 magnets, 20 brackets. Screws included.



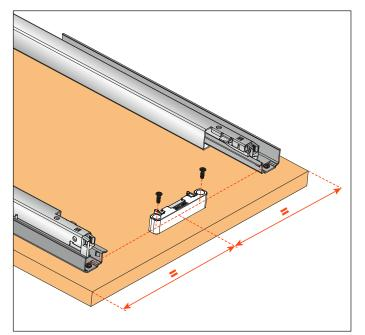


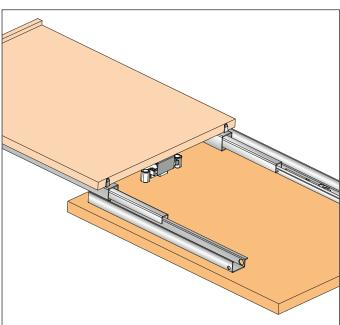
Assembly instructions

- $\ensuremath{\texttt{1}}$ A) Fixing the bracket, aligned with the back of the shelf.
- 1 B) Fixing the bracket to the shelf with the support for the rear hook. In this case, the bracket must be aligned to the support for the rear hook.



2) Fixing the magnet to the bottom.





3) The shelf is held at the maximum opening position.

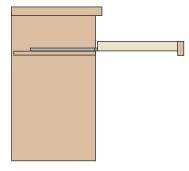


Full-extension runner fixed to the shelf by clip.

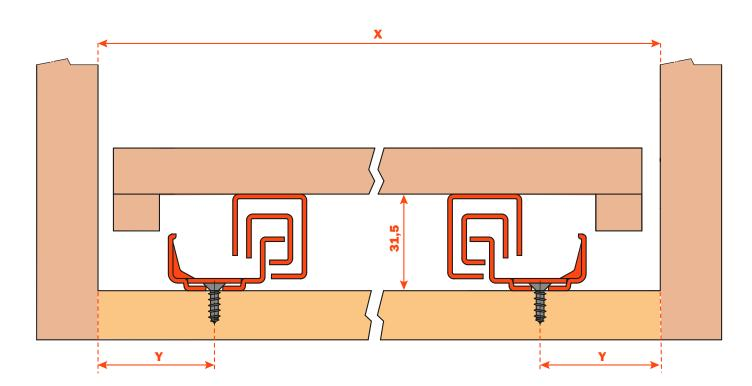
Push: the opening system for handle-less shelves is fully integrated in the runner. A slight pressure of the frontal is sufficient for the shelf to self-open.

Product features

- Dynamic load capacity N 294 (Kg 30).
- Push opening system.
- Safety system that prevents the shelves from turning over.
- Shelf height adjustment +2.5 mm with clip 10 710.
- Shelf height adjustment +2.5 mm, side adjustment ± 1.5 mm, depth adjustment ± 2 mm with clip 10 750.
- The shelf is held in the closed position.
- Finish: bright zinc-plated.



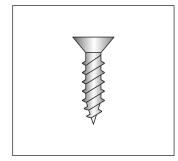
Dimensions



Y = Min. 15 mm



Part number




BASIC PART NUMBER	RUNNER LENGTH (LN)	= MIN. DEPTH OF THE CABINET (PM)
1 0 655 79 350 2 0 0	350	360
1 0 655 79 400 2 0 0	400	410
1 0 655 79 450 2 0 0	450	460
1 0 655 79 470 2 0 0	470	480
1 0 655 79 500 2 0 0	500	510
1 0 655 79 550 2 0 0	550	555
1 0 655 79 600 2 0 0	600	605

To be screw fixed Screw TSP ø 3,5 mm

Support for the rear hook


Part number 825650000



Fixing the shelf onto the runners


Clip part number 1 0 710 00 010 1 0 0

Detail of the clip with tool free integrated height adjustment.



Clip part number 1 0 750 00 010 1 0 0

Detail of the tool free integrated 3-way adjustment clip (height, depth and side adjustment).



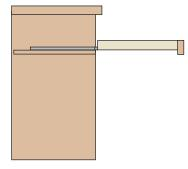


Full-extension runner fixed to the shelf by clip.

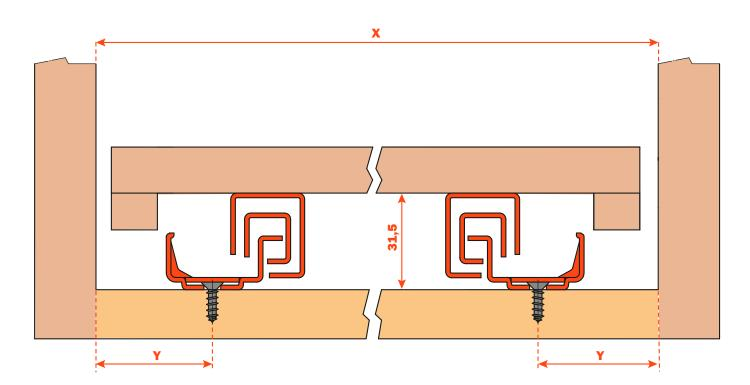
Smove: fully integrated in the runner, decelerates the closing action of the shelf.

Product features

- Dynamic load capacity N 294 (Kg 30).
- Smove decelerated closing.
- Safety system that prevents the shelves from turning over.
- Shelf height adjustment +2.5 mm with clip 10 710.
- Shelf height adjustment +2.5 mm, side adjustment \pm 1.5 mm, depth adjustment \pm 2 mm with clip 10 750.
- Finish: bright zinc-plated.

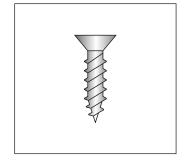


Dimensions



Y = Min. 15 mm

Part number




BASIC PART NUMBER	RUNNER LENGTH (LN)	= MIN. DEPTH OF THE CABINET (PM)
1 0 655 59 350 2 0 0	350	360
1 0 655 59 400 2 0 0	400	410
1 0 655 59 450 2 0 0	450	460
1 0 655 59 470 2 0 0	470	480
1 0 655 59 500 2 0 0	500	510
1 0 655 59 550 2 0 0	550	555
1 0 655 59 600 2 0 0	600	605

To be screw fixed Screw TSP ø 3,5 mm

Support for the rear hook


Part number 825650000



Fixing the shelf onto the runners


Clip part number 1 0 710 00 010 1 0 0

Detail of the clip with tool free integrated height adjustment.



Clip part number 1 0 750 00 010 1 0 0

Detail of the tool free integrated 3-way adjustment clip (height, depth and side adjustment).



ot	<u>o</u> e
UU	600

N	ot	es

ARTURO SALICE S.p.A.

VIA PROVINCIALE NOVEDRATESE, 10 22060 NOVEDRATE (COMO) ITALIA TEL. 031 790424 FAX 031 791508 info.salice@salice.com www.salice.com

DEUTSCHE SALICE GMBH

RUDOLF DIESEL STR. 10 POSTFACH 1154 74382 NECKARWESTHEIM TEL. 07233 9807-0 FAX. 07233 9807-16 info.salice@deutschesalice.de www.deutschesalice.de

DEUTSCHE SALICE GMBH

VERKAUFSBÜRO NORD RINGSTRASSE 36/A30 CENTER 32584 LÖHNE TEL. 05731 15608-0 FAX. 05731 15608-10 vknord@deutschesalice.de www.deutschesalice.de

SALICE FRANCE S.A.R.L.

ROUTE DE GOA ZAC LES 3 MOULINS 06600 ANTIBES TEL. 0493 330069 FAX. 0493 330141 info.salice@salicefrance.com www.salicefrance.com

SALICE ESPAÑA, S.L.U.

CALLE COPÉRNICO, 11 POLÍGONO INDUSTRIAL COLL DE LA MANYA 08403 GRANOLLERS (BARCELONA) TEL. 938 45 88 61 FAX 938 49 11 97 info.salice@salice@spana.es www.salice@spana.es

SALICE GUIDE S.p.A.

VIA ARISTIDE MERLONI, 11 61036 COLLI AL METAURO (PU) ITALIA TEL. 0721 899800 FAX 0721 897980 info.saliceguide@salice.com www.salice.com

SALICE UK LTD.

KINGFISHER WAY HINCHINGBROOKE BUSINESS PARK HUNTINGDON CAMBS PE 29 6FN TEL. 01480 413831 FAX. 01480 451489 info.salice@saliceuk.co.uk www.saliceuk.co.uk

SALICE AMERICA INC.

2123 CROWN CENTRE DRIVE CHARLOTTE NC. 28227 TEL. 704 8417810 FAX. 704 8417808 info.salice@saliceamerica.com www.saliceamerica.com

SALICE CANADA INC.

3500 RIDGEWAY DRIVE, UNIT#1 MISSISSAUGA, ONTARIO, L5L 0B4 TEL. 905 8208787 FAX. 905 8207226 info.salice@salicecanada.com www.salicecanada.com

SALICE CHINA (SHANGHAI) CO. LTD.

1st FLOOR, B1 BLDG 928 MINGZHU ROAD XUJING, QINGPU DISTRICT SHANGHAI 201702 - CHINA Tel. 021 3988 9880 Fax 021 3988 9882 info.salice@salicechina.com www.salicechina.com



Digital contents:

• Technical pamphlet in Pdf format