

Lineabox

SALICE

Lineabox - Metal drawer

Clean, simple lines with minimal wall thickness to maximize internal space. Easy assembly without the need of any different drilling or handling. Lineabox will fit on most full-extension drawer slides. It is compatible with Futura and F70 full-extension 70 kg runners to offer a complete range of applications.











Index



Lineabox - 2-Sided Drawer - Single Notched

Metal side - H 101 mm	page 6
Metal side - H 178 mm	page 8
Metal side - H 237 mm	page 1
Metal side - H 75 mm	page 1



Lineabox - 4-Sided Internal Drawer - Pull-Out Drawer

Internal drawer for Lineabox side H 75 mm	page 16
Internal drawer for Lineabox side H 101 mm	page 18
Internal drawer with gallery rail for Lineabox side H 178 mm	page 20
Internal drawer with insert for Lineabox side H 101 mm	page 22
Internal drawer with insert for Lineabox side H 178 mm	page 24



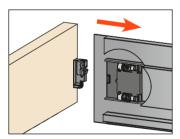
Lineabox - 2-Sided Drawer - Under-Sink - Single Notched

Metal side - H 101 mm	page 28
Metal side - H 178 mm	page 30
Metal side - H 237 mm	page 32
Metal side - H 75 mm	page 34



3-Meter Profile to be Cut

page 38



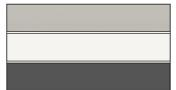
Assembly Features

page 42



Accessories and Packaging

page 52




Finishes



Lineabox - 2-Sided Drawer Single Notched

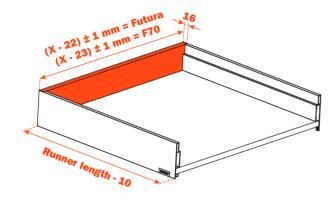
Lineabox - 2-Sided Drawer - Single Notched - H 101 mm

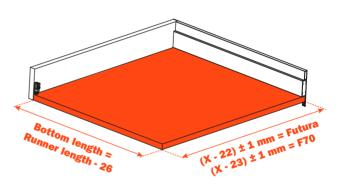


Lineabox metal sides, wood bottom and back panel. Height 101 mm - Internal height 72 mm. Compatible with Futura and F70 full-extension slides.

- No machine or template needed for assembly
- Rapid assembly and disassembly of the drawer
- Height, side and depth adjustments incorporated in the slide fixing clips
- Wood thickness: 16 mm (5/8") for bottom and back panels
- Sides are notched on the back for streamlined aesthetics
- Premounted front/back connector fittings
- Material: Aluminum
- Finishes: White
 - Gray
 - Stainless steel

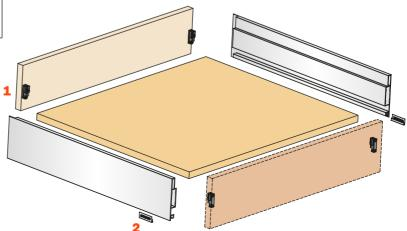
Drawer bottom and back specifications

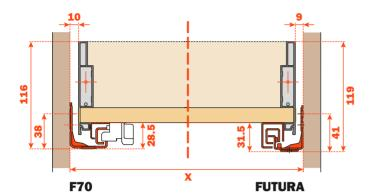




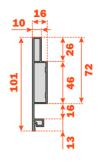
X = Internal Width

1 J	ASMGP12A3XA Screw-on attachment clip or ASMGP12A3CA Dowelled attachment clip	4 pcs.
2	ASCCX83H9SN Cover cap with embossed Salice logo or ASCXX83H9SN Cover cap with silk-screen printed Salice logo	2 pcs.

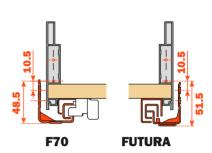




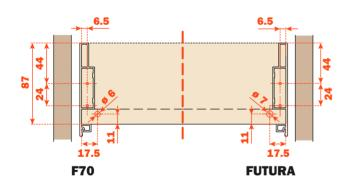
Dimensions of the metal side



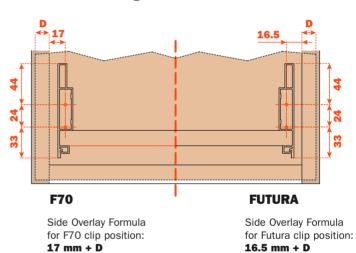
Clip fixing pilot drilling position



Back panel drillings



Drawer front drillings



Abbreviations

D = Drawer front overlay

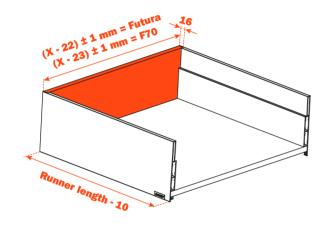
Lineabox - 2-Sided Drawer - Single Notched - H 178 mm

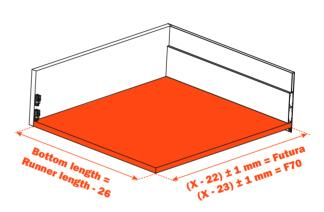


Lineabox metal sides, wood bottom and back panel. Height 178 mm - Internal height 149 mm. Compatible with Futura and F70 full-extension slides.

- No machine or template needed for assembly
- Rapid assembly and disassembly of the drawer
- Height, side and depth adjustments incorporated in the slide fixing clips
- Wood thickness: 16 mm (5/8") for bottom and back panels
- Sides are notched on the back for streamlined aesthetics
- Premounted front/back connector fittings
- Material: Aluminum
- Finishes: White
 - Gray
 - Stainless steel

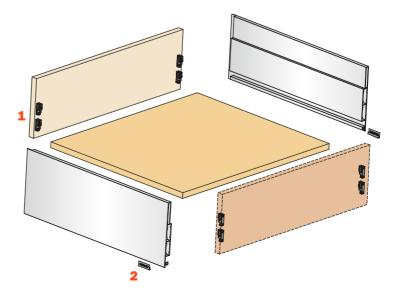
Drawer bottom and back specifications





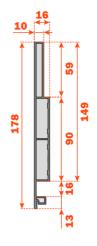
X = Internal Width

1];	ASMGP12A3XA Screw-on attachment clip or ASMGP12A3CA Dowelled attachment clip	8 pcs.
2	ASCCX83H9SN Cover cap with embossed Salice logo or ASCXX83H9SN Cover cap with silk-screen printed Salice logo	2 pcs.

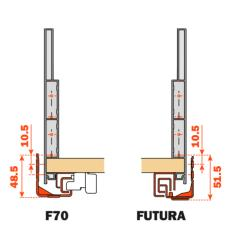


F70 X FUTURA

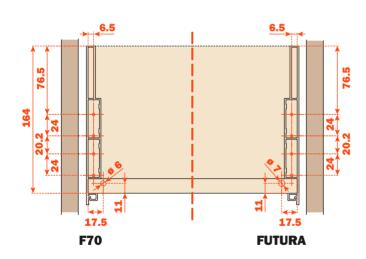
Dimensions of the metal side



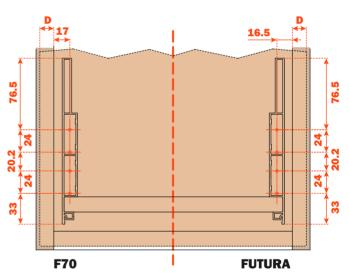
Clip fixing pilot drilling position



Back panel drillings



Drawer front drillings



Side Overlay Formula for F70 clip position: **17 mm + D**

Side Overlay Formula for Futura clip position: **16.5 mm + D**

Abbreviations

D = Drawer front overlay

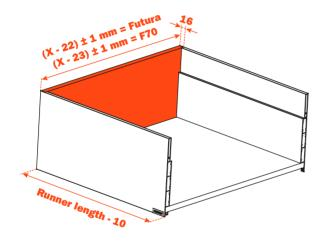
Lineabox - 2-Sided Drawer - Single Notched - H 237 mm

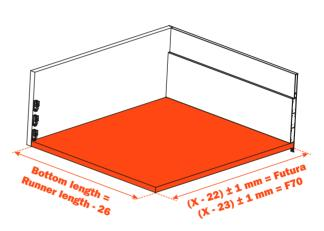


Lineabox metal sides, wood bottom and back panel. Height 237 mm - Internal height 208 mm. Compatible with Futura and F70 full-extension slides.

- No machine or template needed for assembly
- Rapid assembly and disassembly of the drawer
- Height, side and depth adjustments incorporated in the slide fixing clips
- Wood thickness: 16 mm (5/8") for bottom and back panels
- Sides are notched on the back for streamlined aesthetics
- Premounted front/back connector fittings
- Material: Aluminum
- Finishes: White
 - Gray
 - Stainless steel

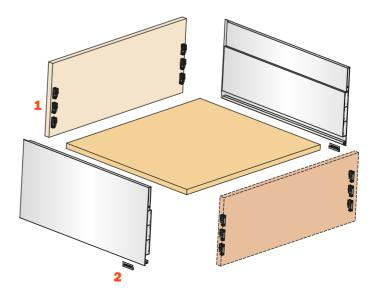
Drawer bottom and back specifications





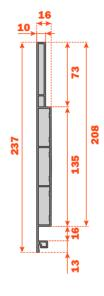
X = Internal Width

1 I J	ASMGP12A3XA Screw-on attachment clip or ASMGP12A3CA Dowelled attachment clip	12 pcs.
2	ASCCX83H9SN Cover cap with embossed Salice logo or ASCXX83H9SN Cover cap with silk-screen printed Salice logo	2 pcs.

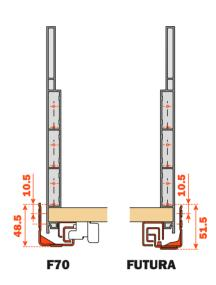


F70 FUTURA

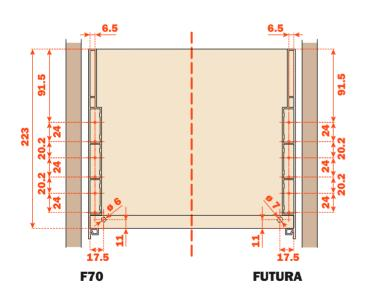
Dimensions of the metal side



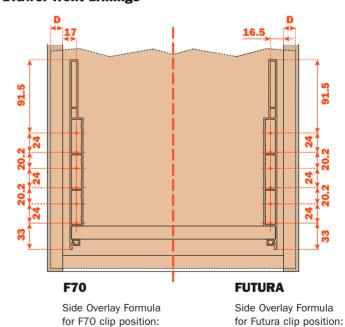
Clip fixing pilot drilling position



Back panel drillings



Drawer front drillings



Abbreviations

D = Drawer front overlay

Front clips drilling formulas, see page 42.

17 mm + D

16.5 mm + D

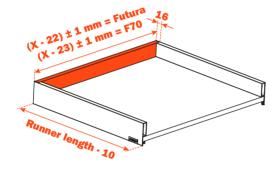
Lineabox - 2-Sided Drawer - Single Notched - H 75 mm

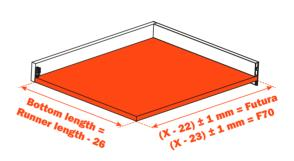


Lineabox metal sides, wood bottom and back panel. Height 75 mm - Internal height 46 mm. Compatible with Futura and F70 full-extension slides.

- No machine or template needed for assembly
- Rapid assembly and disassembly of the drawer
- Height, side and depth adjustments incorporated in the slide fixing clips
- Wood thickness: 16 mm (5/8") for bottom and back panels
- Sides are notched on the back for streamlined aesthetics
- Premounted front/back connector fittings
- Material: Aluminum
- Finishes: White
 - Gray
 - Stainless steel

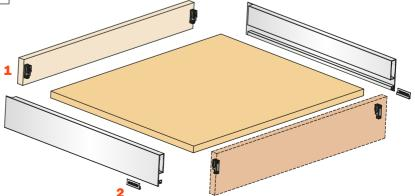
Drawer bottom and back specifications

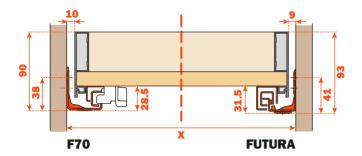




X = Internal Width

1 J	ASMGP12A3XA Screw-on attachment clip or ASMGP12A3CA Dowelled attachment clip	4 pcs.
2	ASCCX83H9SN Cover cap with embossed Salice logo or ASCXX83H9SN Cover cap with silk-screen printed Salice logo	2 pcs.

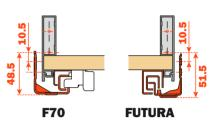




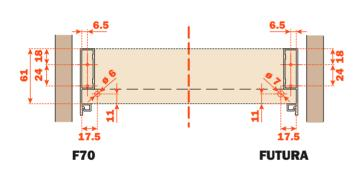
Dimensions of the metal side



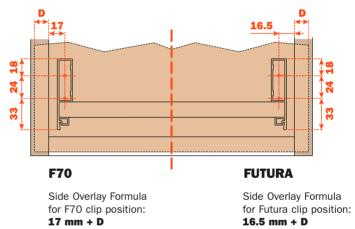
Clip fixing pilot drilling position



Back panel drillings



Drawer front drillings



Abbreviations

D = Drawer front overlay



Lineabox - 4-Sided Internal Drawer Pull-Out Drawer

Lineabox - 4-Sided Internal Drawer - H 75 mm

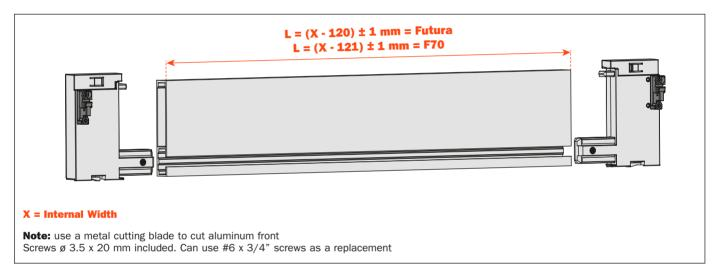


Height 75 mm Max. height of front panel 100 mm Compatible with Futura and F70 full-extension slides

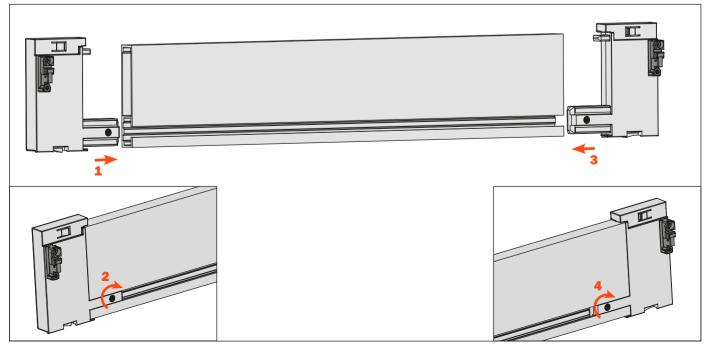
- Rapid assembly system, with no machinery or templates needed
- Rapid mounting and removal of front panel
- Can be used with different inserts for a customized look
- Height, side and depth adjustments incorporated in the slide fixing clips
- Material: aluminum for Lineabox sides and front panel
 - plastic for front panel adapters
 - metal for covers
- Finishes: White
 - Gray
 - Stainless steel

Assembly features

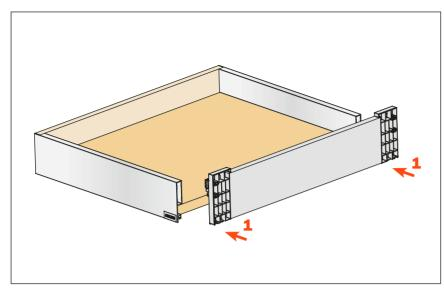
Horizontal profile preparation

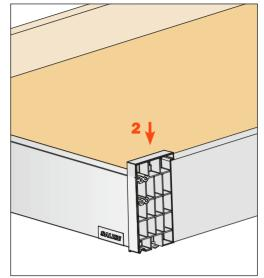


Insert the front panel adapters into the front panel and tighten the locking screws. Front clips are already premounted.

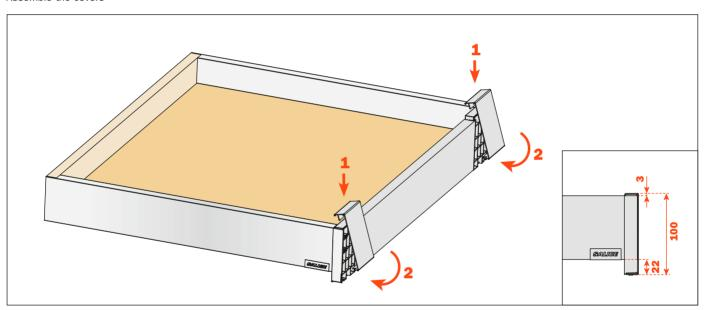


Attach the front panel to the drawer

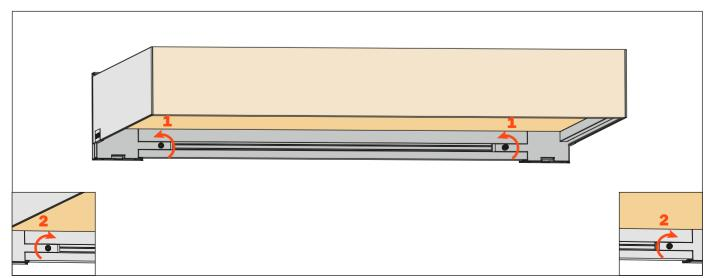




Assemble the covers



To correct possible cutting errors of the front profile, loosen and retighten the screws as shown



Lineabox - 4-Sided Internal Drawer - H 101 mm

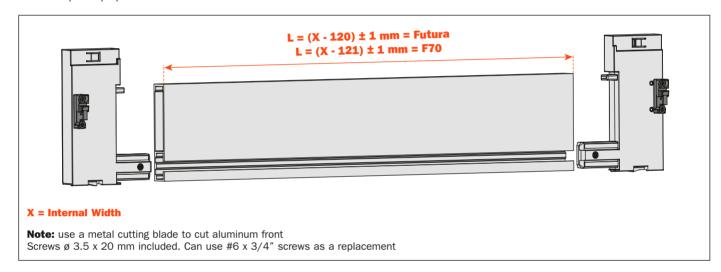


Height 101 mm Max. height of front panel 126 mm Compatible with Futura and F70 full-extension slides

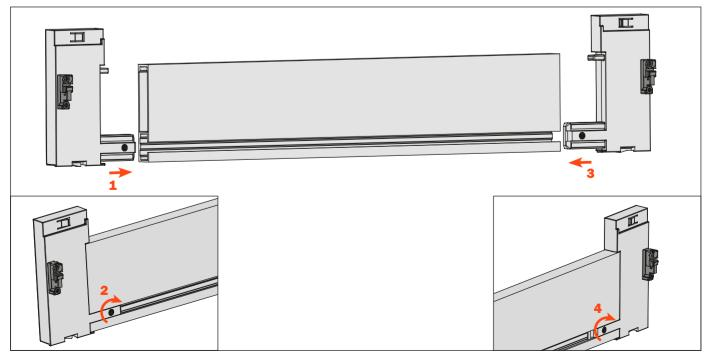
- Rapid assembly system, with no machinery or templates needed
- Rapid mounting and removal of front panel
- Can be used with different inserts for a customized look
- Height, side and depth adjustments incorporated in the slide fixing clips
- Material: aluminum for Lineabox sides and front panel
 - plastic for front panel adapters
 - metal for covers
- Finishes: White
 - Gray
 - Stainless steel

Assembly features

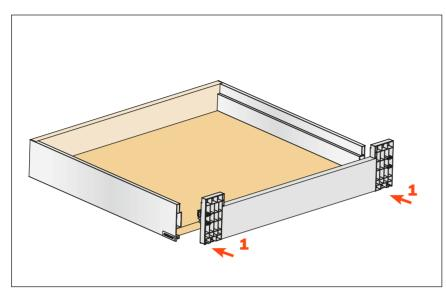
Horizontal profile preparation

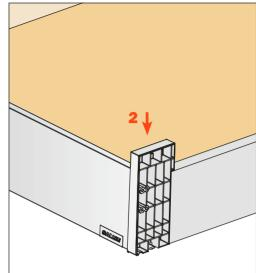


Insert the front panel adapters into the front panel and tighten the locking screws. Front clips are already premounted.

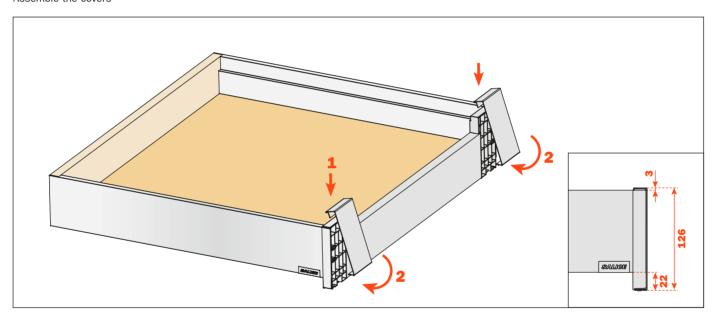


Attach the front panel to the drawer

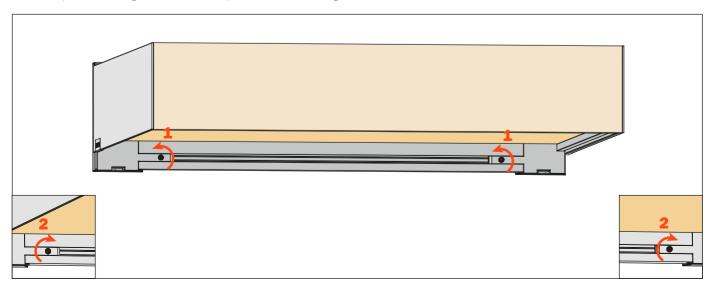




Assemble the covers



To correct possible cutting errors of the front profile, loosen and retighten the screws as shown



Lineabox - 4-Sided Internal Drawer with gallery rail - H 178 mm

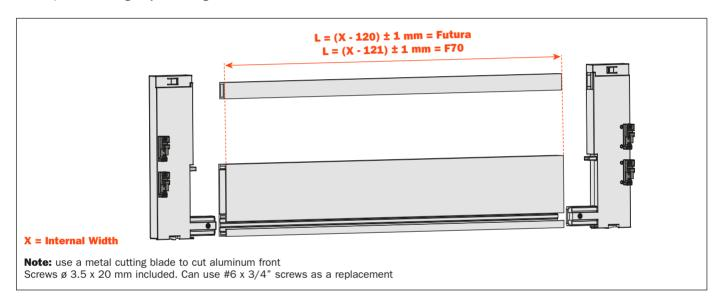


Height 178 mm Max. height of front panel 203 mm Compatible with Futura and F70 full-extension slides

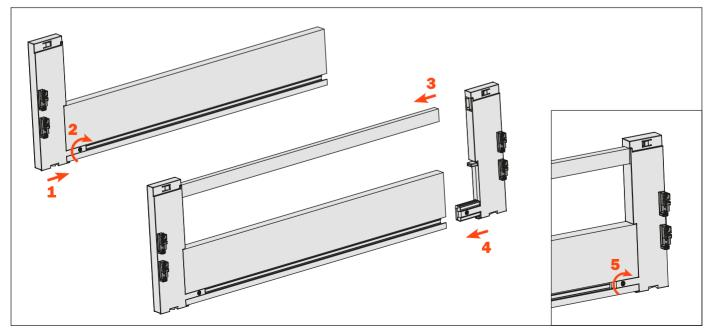
- Rapid assembly system, with no machinery or templates needed
- Rapid mounting and removal of front panel
- Can be used with different inserts for a customized look
- Height, side and depth adjustments incorporated in the slide fixing clips
- Material: aluminum for Lineabox sides, front panel and railing
 - plastic for front panel adapters
 - metal for covers
- Finishes: White
 - Gray
 - Stainless steel

Assembly features

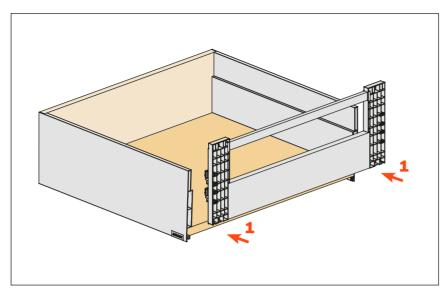
Cut the profile and the gallery rail to length

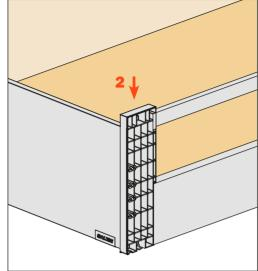


Insert the front panel adapters into the front panel and the railing and tighten the locking screws. Front clips are already premounted.

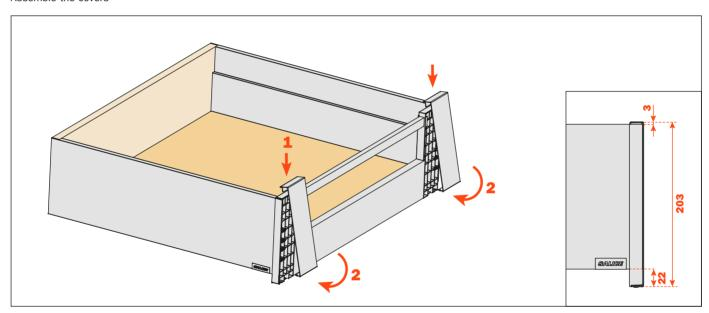


Attach the front panel to the drawer

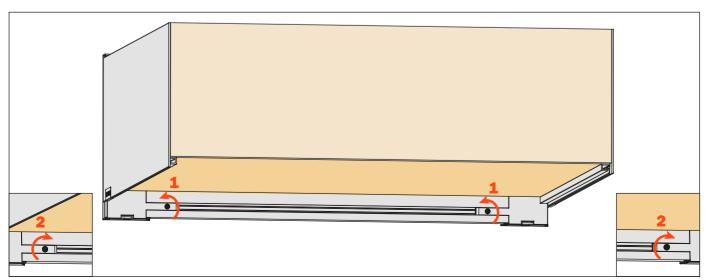




Assemble the covers



To correct any possible cutting errors of the panel, loosen and retighten the screws as shown



Lineabox - 4-Sided Internal Drawer with insert - H 101 mm

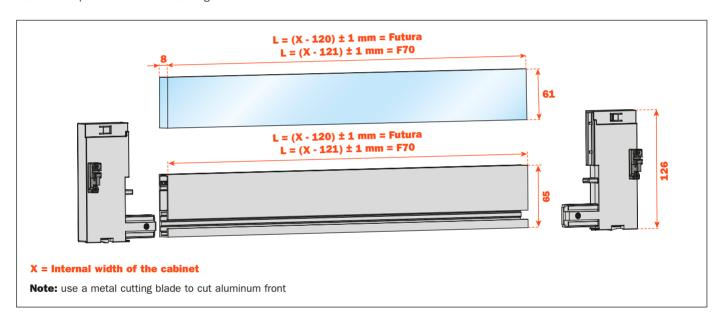


Height 101 mm Max. height of front panel 126 mm Compatible with Futura and F70 full-extension slides

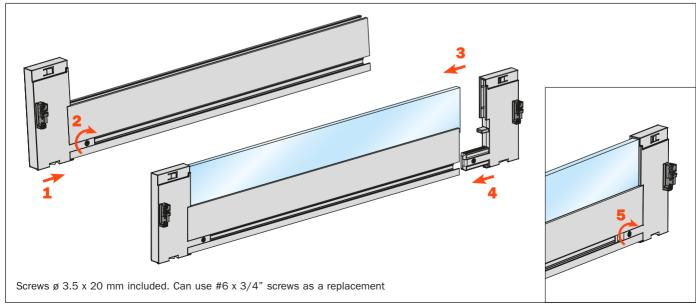
- Rapid assembly system, with no machinery or templates needed
- Rapid mounting and removal of front panel
- Can be used with different inserts for a customized look
- Height, side and depth adjustments incorporated in the slide fixing clips
- Material: aluminum for Lineabox sides and front panel
 - plastic for front panel adapters
 - metal for covers
- Finishes: White
 - - Gray
 - Stainless steel

Assembly features

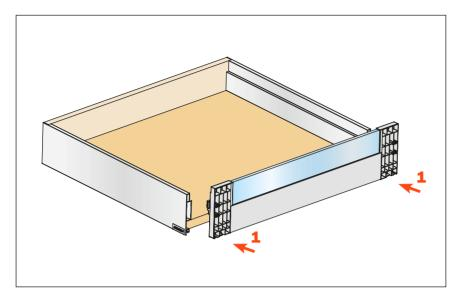
Cut the front panel and the insert to length

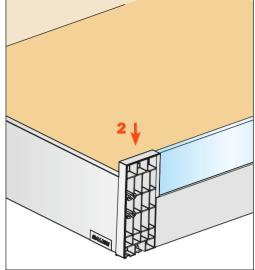


Insert the front panel adapters into the front panel and tighten the locking screws. Front clips are already premounted.

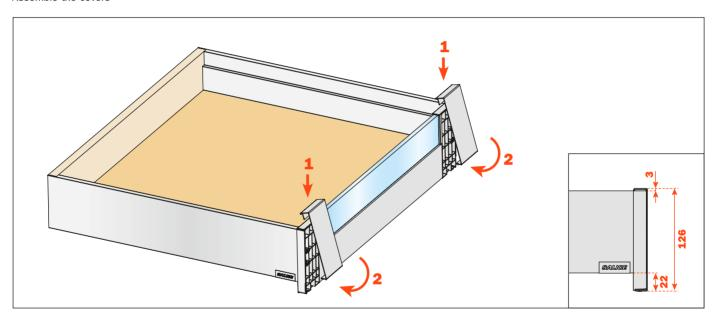


Attach the front to the drawer

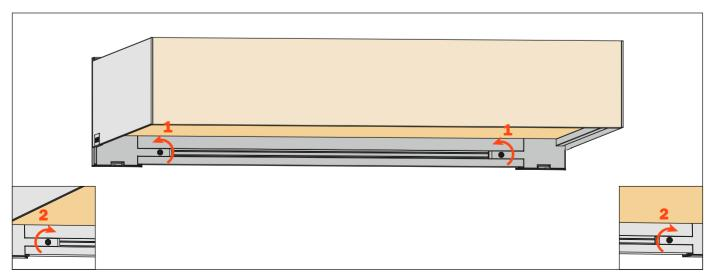




Assemble the covers



To correct possible cutting errors of the front profile, loosen and retighten the screws as shown



Lineabox - 4-Sided Internal Drawer with insert - H 178 mm



Height 178 mm

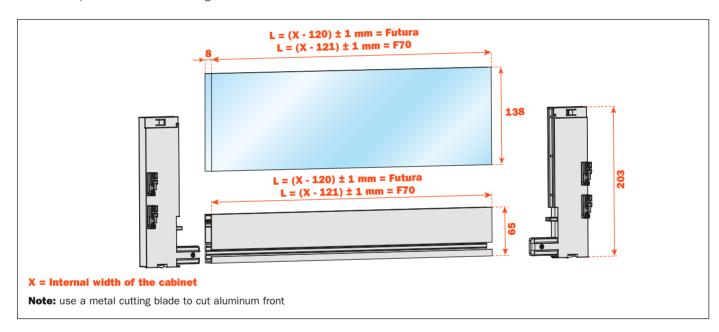
Max. height of front panel 203 mm

Compatible with Futura and F70 full-extension slides

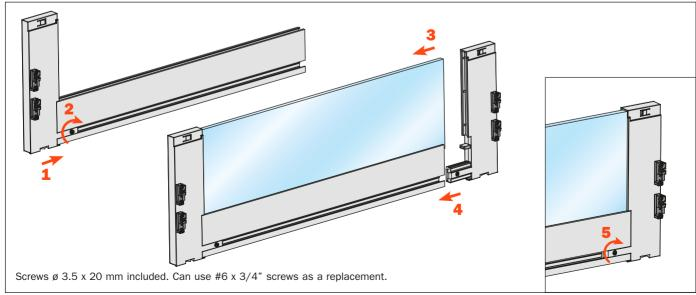
- Rapid assembly system, with no machinery or templates needed
- Rapid mounting and removal of front panel
- Can be used with different inserts for a customized look
- Height, side and depth adjustments incorporated in the slide fixing clips
- Material: aluminum for Lineabox sides and front panel
 - plastic for front panel adapters
 - metal for covers
 - metaric
- Finishes: White Gray
 - Stainless steel

Assembly features

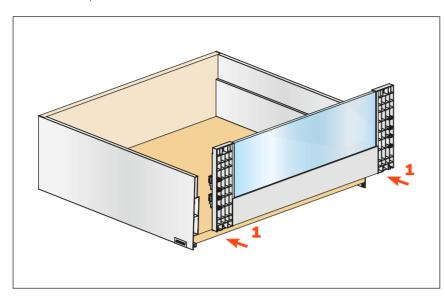
Cut the front panel and the insert to length

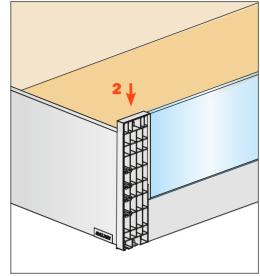


Insert the front panel adapters into the front panel and tighten the locking screws. Front clips are already premounted.

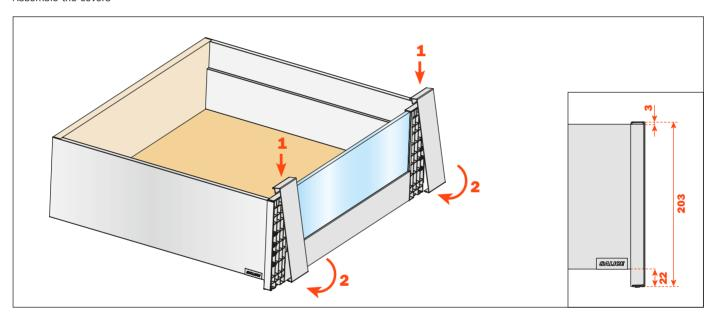


Attach the front panel to the drawer

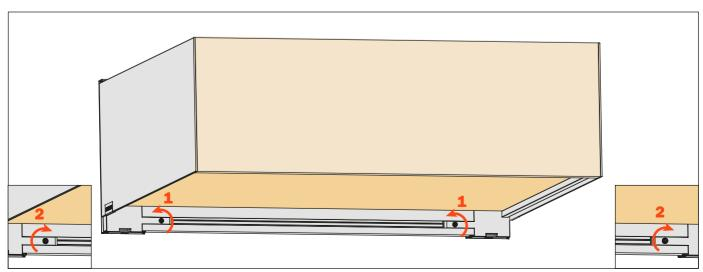




Assemble the covers



To correct any possible cutting errors of the panel, loosen and retighten the screws as shown





Lineabox - 2-Sided Drawer Under-Sink - Single Notched

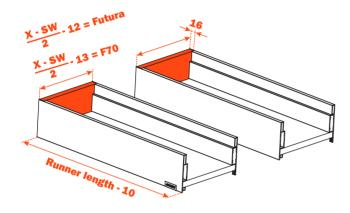
Lineabox - 2-Sided Drawer - Under-Sink - Single Notched - H 101 mm

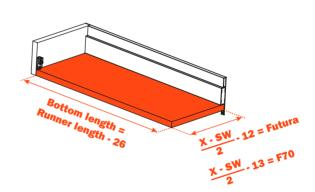


Lineabox metal sides, wood bottom and back panel.
Height 101 mm - Internal height 72 mm.
Compatible with Futura and F70 full-extension slides.
Drawers can be custom widths to fit most kitchen and bathroom sink and plumbing configurations.

- No machine or template needed for assembly
- Rapid assembly and disassembly of the drawer
- Height, side and depth adjustments incorporated in the slide fixing clips
- Bottom thickness: 16 mm (5/8") for bottom and back panels
- Sides are notched on the back for streamlined aesthetics
- Premounted front/back connector fittings
- Material: Aluminum
- Finishes: White
 - Gray
 - Stainless steel

Drawer bottom and back specifications



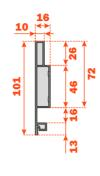


X = Internal Width SW = Sink Width

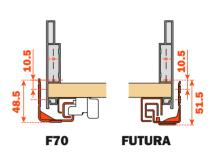
□ □ →	ASMGP12A3XA Screw-on attachment clip or ASMGP12A3CA Dowelled attachment clip	8 pcs.
2	ASCCX83H9SN Cover cap with embossed Salice logo or ASCXX83H9SN Cover cap with silk-screen printed Salice logo	2 pcs.
J	J	
		Ĺ

F70 FUTURA

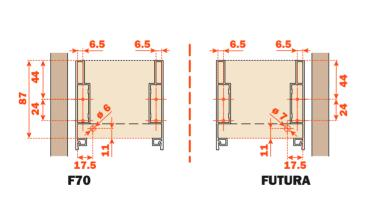
Dimensions of the metal side



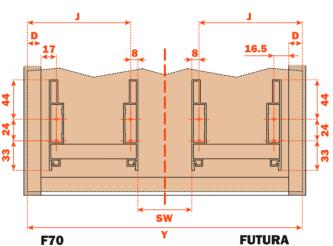
Clip fixing pilot drilling position



Back panel drillings



Drawer front drillings



Side Overlay Formula for F70 clip position:

17 mm + D

 $J = \frac{Y \cdot SW \cdot 16}{2}$

Side Overlay Formula for Futura clip position:

16.5 mm + D

 $J = \frac{Y - SW - 16}{2}$

Abbreviations

D = Drawer front overlay

J = Internal clip lateral position

sw = Sink width

Y = Front dimension

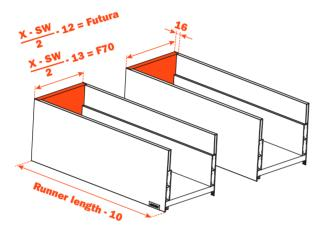
Lineabox - 2-Sided Drawer - Under-Sink - Single Notched - H 178 mm

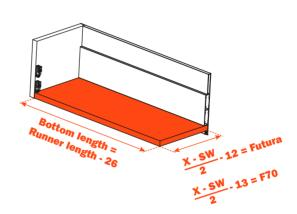


Lineabox metal sides, wood bottom and back panel.
Height 178 mm - Internal height 149 mm.
Compatible with Futura and F70 full-extension slides.
Drawers can be custom widths to fit most kitchen and bathroom sink and plumbing configurations.

- No machine or template needed for assembly
- Rapid assembly and disassembly of the drawer
- Height, side and depth adjustments incorporated in the slide fixing clips
- Bottom thickness: 16 mm (5/8") for bottom and back panels
- Sides are notched on the back for streamlined aesthetics
- Premounted front/back connector fittings
- Material: Aluminum
- Finishes: White
 - Gray
 - Stainless steel

Drawer bottom and back specifications

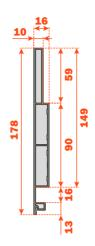




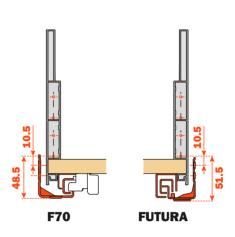
X = Internal Width SW = Sink Width

F70 FUTURA

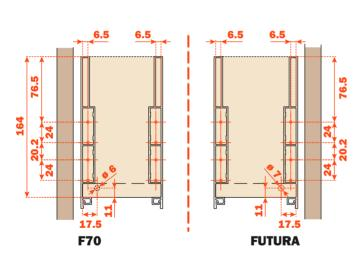
Dimensions of the metal side



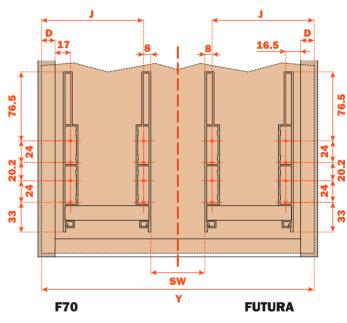
Clip fixing pilot drilling position



Back panel drillings



Drawer front drillings



Side Overlay Formula for F70 clip position:

17 mm + D

 $J = \frac{Y - SW - 16}{2}$

Side Overlay Formula for Futura clip position:

16.5 mm + D

 $J = \frac{Y - SW - 16}{2}$

Abbreviations

D = Drawer front overlay

J = Internal clip lateral position

SW = Sink width

 \mathbf{Y} = Front dimension

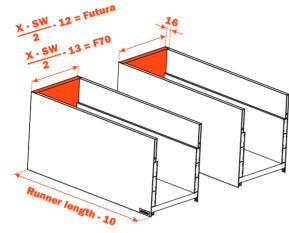
Lineabox - 2-Sided Drawer - Under-Sink - Single Notched - H 237 mm

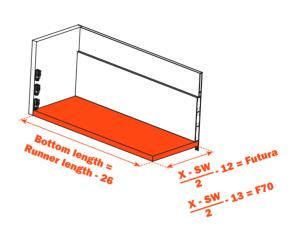


Lineabox metal sides, wood bottom and back panel. Height 237 mm - Internal height 208 mm. Compatible with Futura and F70 full-extension slides. Drawers can be custom widths to fit most kitchen and bathroom sink and plumbing configurations.

- No machine or template needed for assembly
- Rapid assembly and disassembly of the drawer
- Height, side and depth adjustments incorporated in the slide fixing clips
- Bottom thickness: 16 mm (5/8") for bottom and back panels
- Sides are notched on the back for streamlined aesthetics
- Premounted front/back connector fittings
- Material: Aluminum
- Finishes: White
 - Gray
 - Stainless steel

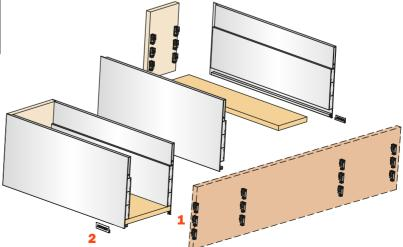
Drawer bottom and back specifications

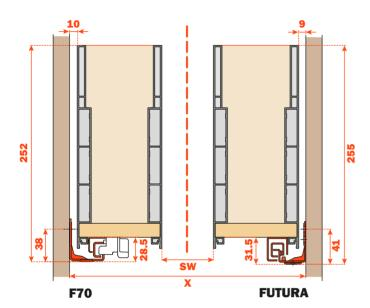




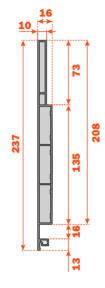
X = Internal Width SW = Sink Width

1];	ASMGP12A3XA Screw-on attachment clip or ASMGP12A3CA Dowelled attachment clip	24 pcs.
2	ASCCX83H9SN Cover cap with embossed Salice logo or ASCXX83H9SN Cover cap with silk-screen printed Salice logo	2 pcs.

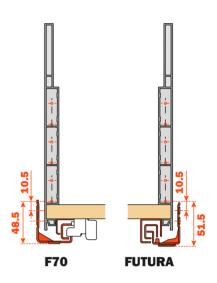




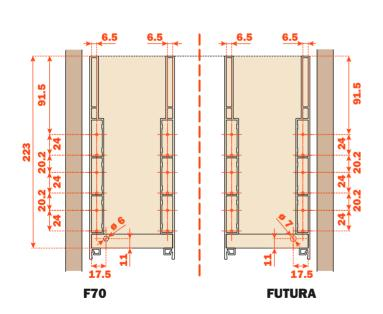
Dimensions of the metal side



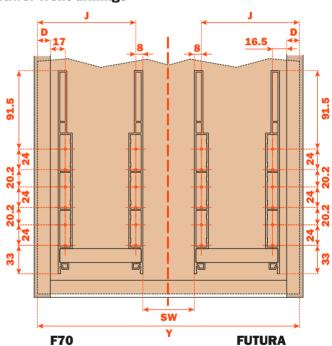
Clip fixing pilot drilling position



Back panel drillings



Drawer front drillings



Side Overlay Formula for F70 clip position:

17 mm + D

 $J = \frac{Y - SW - 16}{2}$

Side Overlay Formula for Futura clip position:

16.5 mm + D

 $J = \frac{Y \cdot SW \cdot 16}{2}$

Abbreviations

D = Drawer front overlay

J = Internal clip lateral position

SW = Sink width

Y = Front dimension

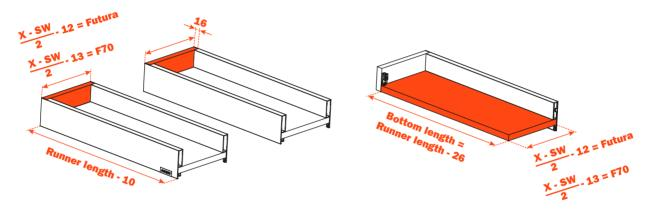
Lineabox - 2-Sided Drawer - Under-Sink - Single Notched - H 75 mm



Lineabox metal sides, wood bottom and back panel. Height 75 mm - Internal height 46 mm. Compatible with Futura and F70 full-extension slides. Drawers can be custom widths to fit most kitchen and bathroom sink and plumbing configurations.

- No machine or template needed for assembly
- Rapid assembly and disassembly of the drawer
- Height, side and depth adjustments incorporated in the slide fixing clips
- Bottom thickness: 16 mm (5/8") for bottom and back panels
- Sides are notched on the back for streamlined aesthetics
- Premounted front/back connector fittings
- Material: Aluminum
- Finishes: White
 - Gray
 - Stainless steel

Drawer bottom and back specifications



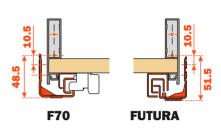
X = Internal Width SW = Sink Width

F70 FUTURA

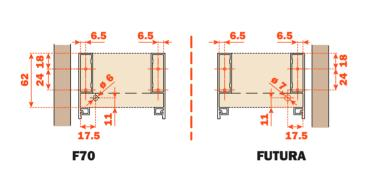
Dimensions of the metal side



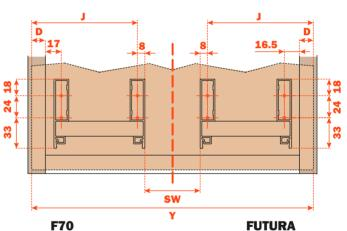
Clip fixing pilot drilling position



Back panel drillings



Drawer front drillings



Side Overlay Formula for F70 clip position:

17 mm + D

 $J = \frac{Y - SW - 16}{2}$

Side Overlay Formula for Futura clip position:

16.5 mm + D

 $J = \frac{Y \cdot SW \cdot 16}{2}$

Abbreviations

D = Drawer front overlay

J = Internal clip lateral position

SW = Sink width

Y = Front dimension



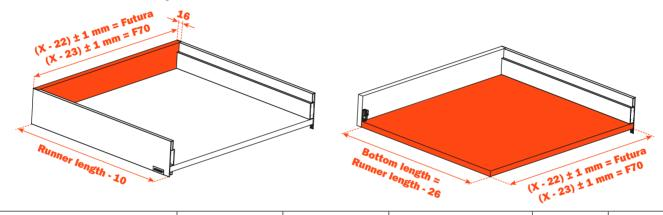
3-Meter Profile to be Cut

Custom cut 3-Meter Profiles - Part numbers and packaging

Side profiles - 3-Meter lengths (118")



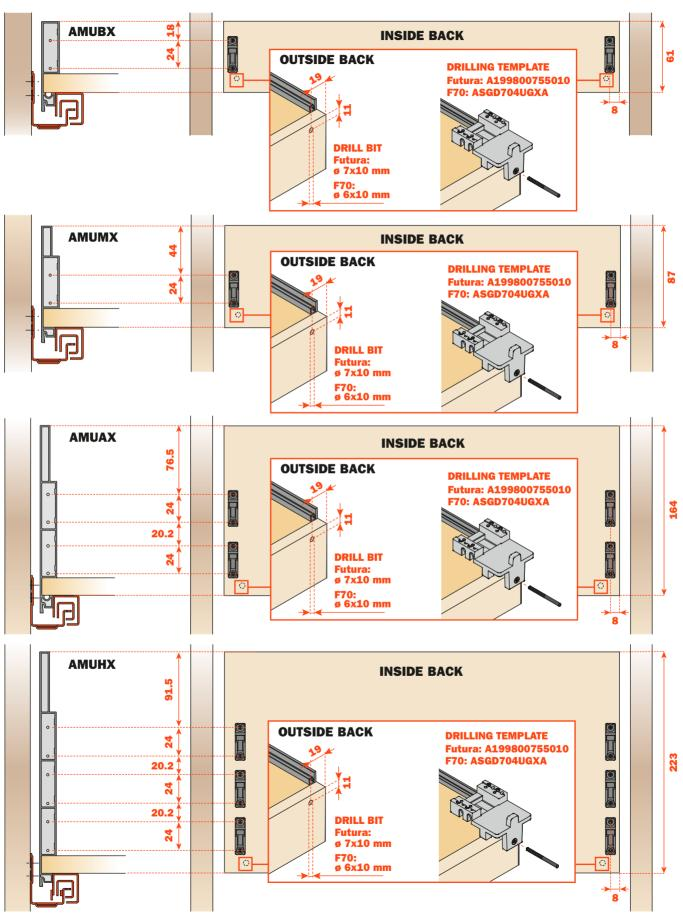
Drawer bottom and back specifications

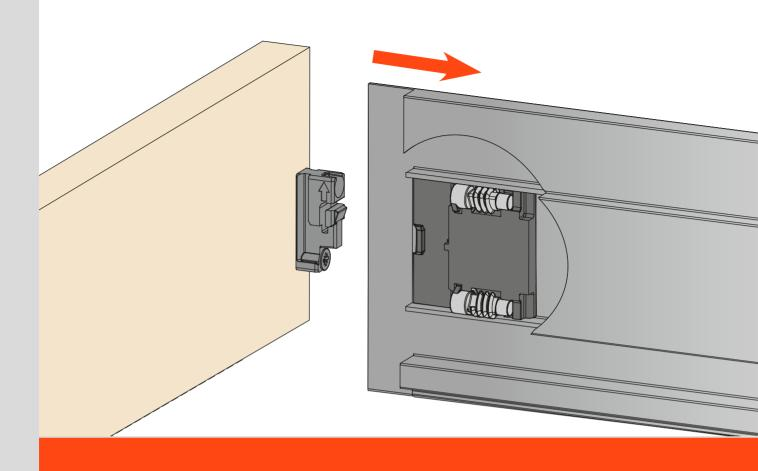


SIDE PROFILE	WHITE	GRAY	STAINLESS STEEL	вох	PALLET
Side profile H 75 mm	AMUBXX13000	AMUBXXG3000	AMUBXXS3000	5 pcs.	100 pcs.
Side profile H 101 mm	AMUMXX13000	AMUMXXG3000	AMUMXXS3000	5 pcs.	100 pcs.
Side profile H 178 mm	AMUAXX13000	AMUAXXG3000	AMUAXXS3000	5 pcs.	80 pcs.
Side profile H 237 mm	AMUHXX13000	AMUHXXG3000	AMUHXXS3000	5 pcs.	80 pcs.

COMPON	PART NUMBER	вох	PALLET	
INTERNAL CONNECTOR To be installed with AMDGXAO template. See accessories, page 52.		АМСРХАЗ	200 pcs.	8000 pcs.
FIXING CLIP FOR DRAWER FRONT AND BACK Screw-on. Screws Ø 3.5 x 20 mm included.	6 2x2	ASMGP12A3XA	200 pcs.	8000 pcs.
FIXING CLIP FOR DRAWER FRONT AND BACK ø 5 mm dowel Must be knocked in with TLLNCLPHLDR Salice tool, see accessories, page 52.	ø 5x12	ASMGP12A3CA	200 pcs.	8000 pcs.

BACK - Finished height & drilling dimensions





Assembly Features

Front clips drilling formulas

PILOT DRILLING POSITION - BOTTOM DRAWER

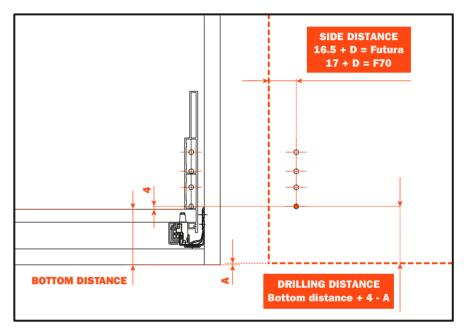
Put the drawer into the drawer chest in order to determine the pilot drilling position

Abbreviations

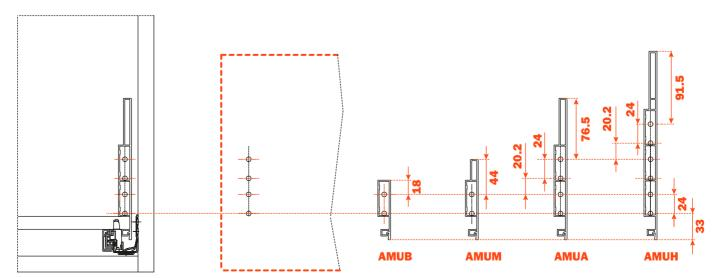
BOTTOM DISTANCE = distance between the drawer inside and the cabinet bottom

 $\boldsymbol{\mathsf{A}} = \mathsf{Distance}$ gap between the bottom of the drawer front and the cabinet bottom

D = Drawer front side overlay



Once the pilot drilling position is set, proceed with the other pilot drillings according to the Lineabox side template used for the first drawer. Attach the drawer front and proceed with the upper drawer.

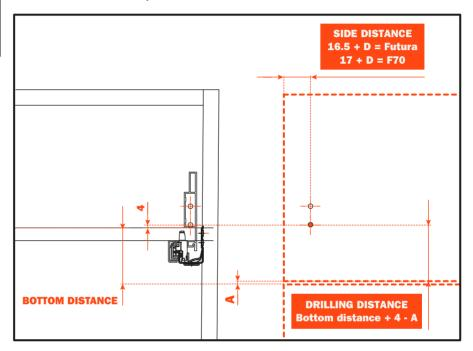


PILOT DRILLING POSITION - CENTRAL AND UPPER DRAWERS

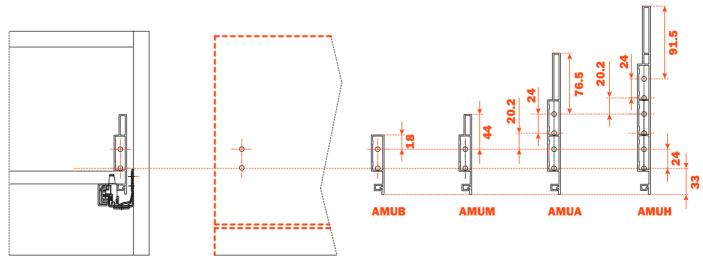
Abbreviations

BOTTOM DISTANCE = distance between the drawer inside and the upper edge of the previously-attached front **A** = Distance gap between fronts

- **D** = Drawer front side overlay

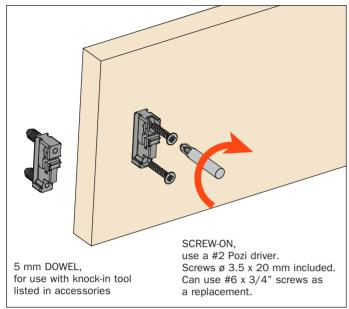


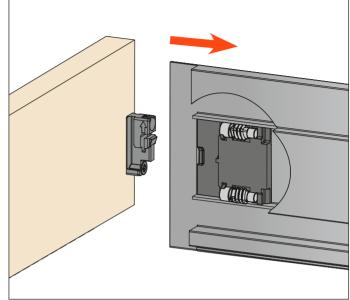
Once the pilot drilling position is set, proceed with the other pilot drillings according to the Lineabox side template used for this drawer. Attach the drawer front and proceed with all the remaining drawers.

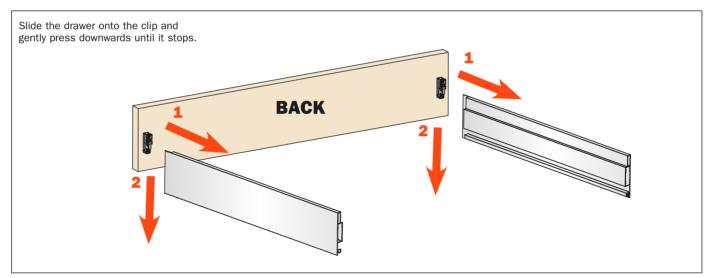


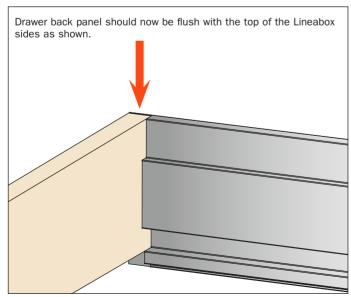
2-Sided Drawer - H 75 - H 101 - Assembly features

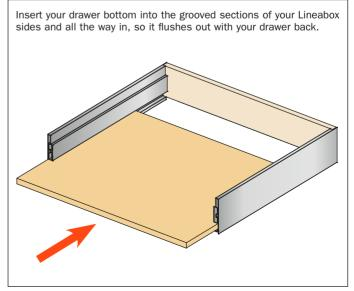
BACK



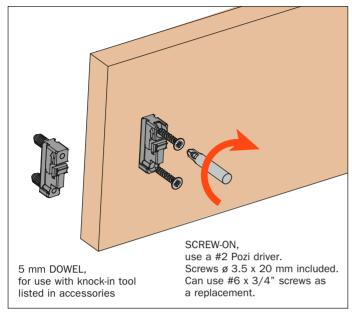


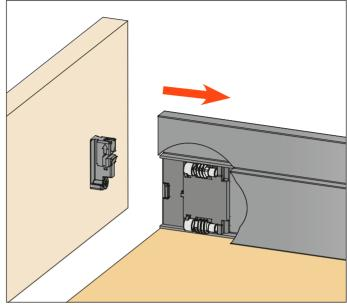


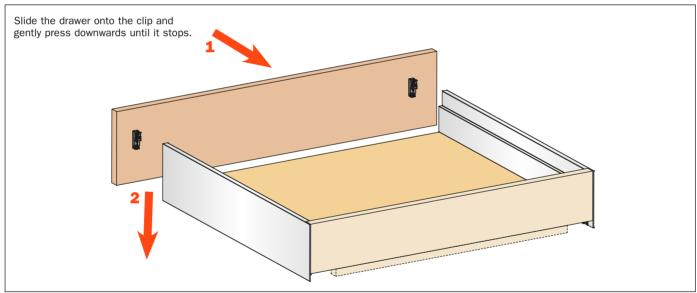


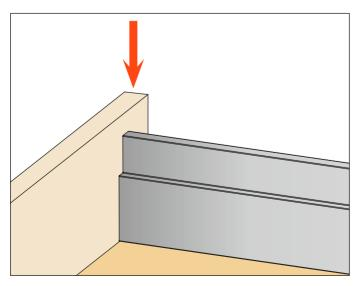


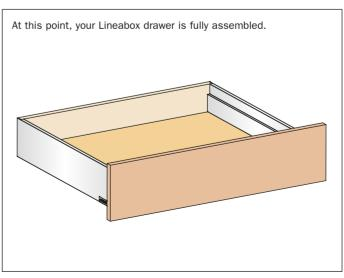
FRONT





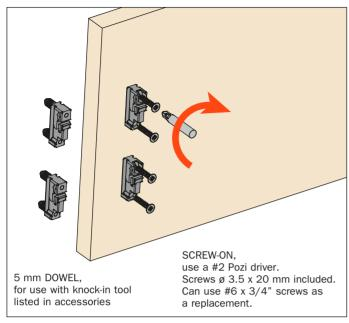


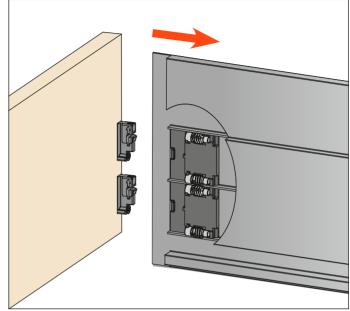


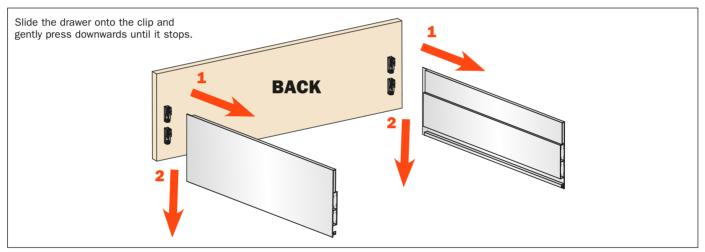


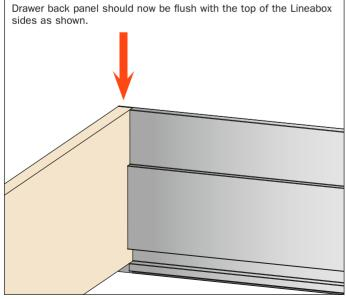
2-Sided Drawer - H 178 - Assembly features

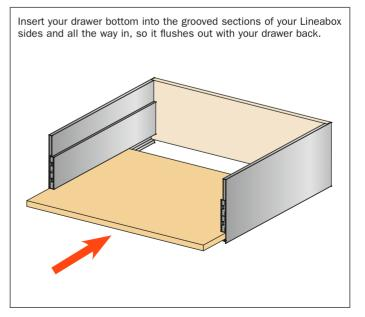
BACK



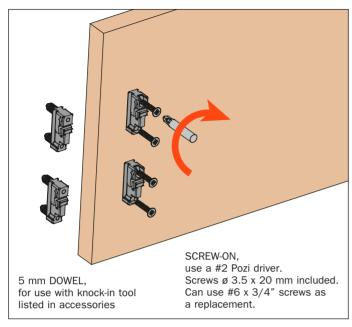


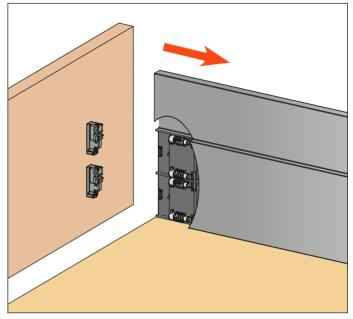


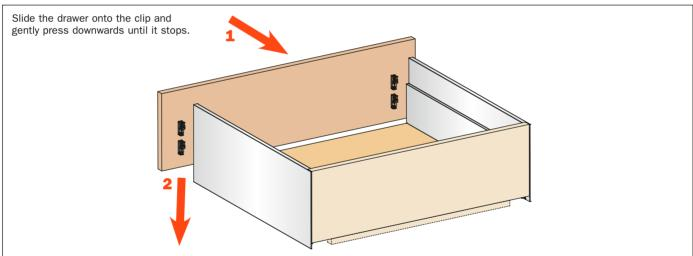


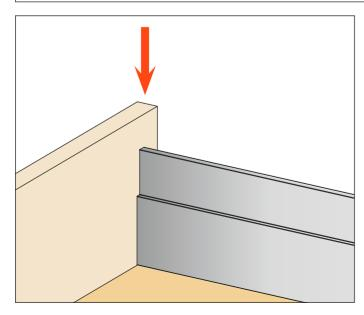


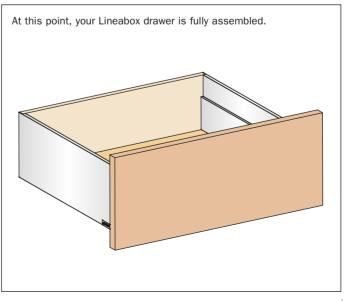
FRONT



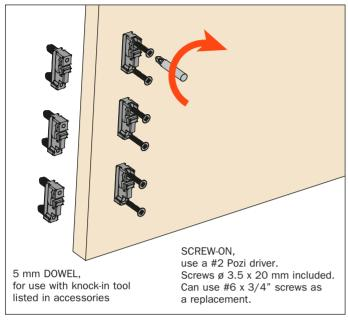


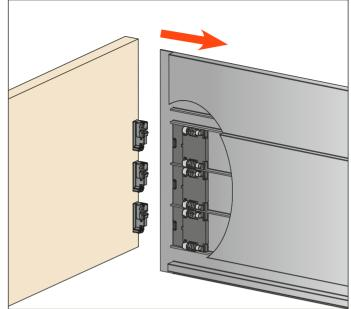


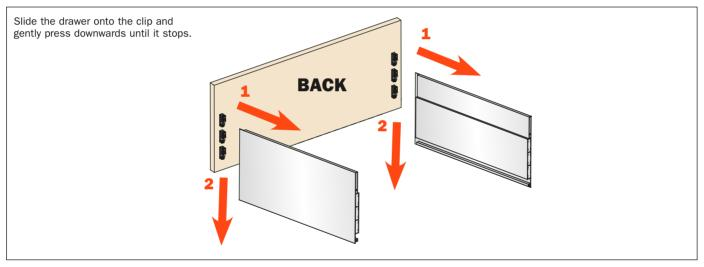


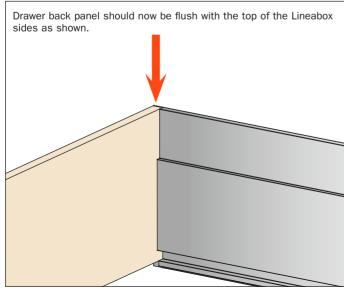


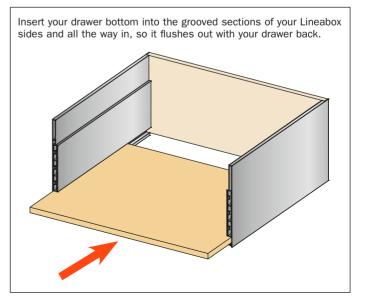
2-Sided Drawer - H 237 - Assembly features BACK



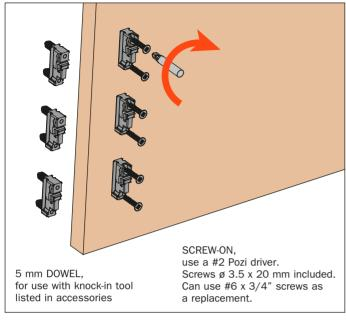


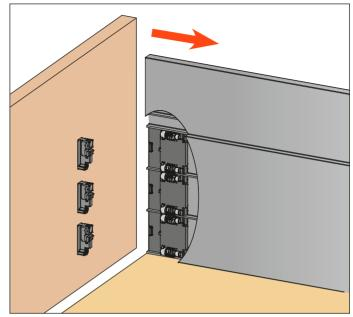


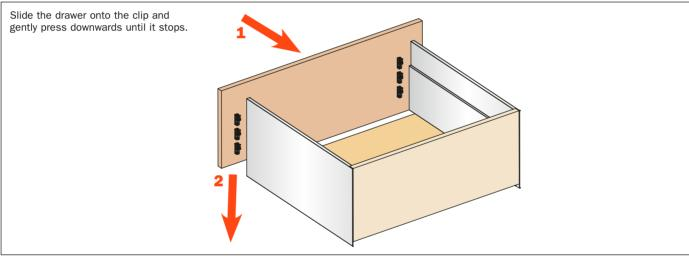


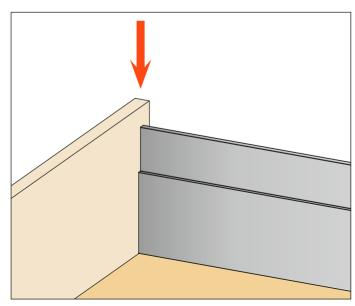


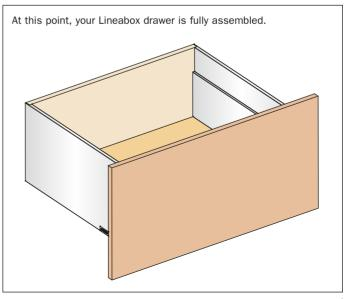
FRONT













Accessories and Packaging

Accessories

ASCCX83H9SN

Cover cap with embossed Salice logo.


It can be personalized on request. PACKAGING 1 box = 5000 pcs.



AMDGXAO


Template for connecting fitting

For use to insert the connector for the 3 meter cut to size lengths. PACKAGING 1 box = 1 pc.



A199800755010 Template for Futura runners

PACKAGING 1 box = 1 pc.



TDB7407R ø 7 mm, for Futura runners TDB7406R ø 6 mm, for F70 runners Drill bit for rear hook

PACKAGING 1 box = 1 pc.



ASCXX83H9SN

Cover cap with silk-screen printed Salice logo.

It can be personalized on request. PACKAGING 1 box = 5000 pcs.



TLLNCLPHLDR


Insertion tool (Knock-In) for ASMGP12A3CA fixing clip for drawer front and back

PACKAGING 1 box = 1 pc.




ASGD704UGXA Template for F70 runners

PACKAGING 1 box = 1 pc.



TLKEY332 L wrench to set and adjust

PACKAGING 1 box = 1 pc.



TSC07MM Stop collar to set the correct depth PACKAGING 1 box = 1 pc.



Fixing Clip - Part numbers and packaging

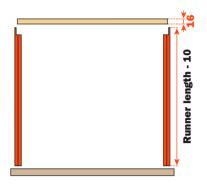


	PART NUMBER	вох	PALLET	
FIXING CLIP FOR DRAWER FRONT AND BACK Screw-on. Screws Ø 3.5 x 20 mm included.	6 2x2	ASMGP12A3XA	200 pcs.	8000 pcs.
FIXING CLIP FOR DRAWER FRONT AND BACK Ø 5 mm dowel. Must be knocked in with TILINCLPHLDR Salice tool, see accessories, page 52.	Ø 5x12	ASMGP12A3CA	200 pcs.	8000 pcs.

2-Sided Drawer - Part numbers and packaging

Side profiles cut to length - Single Notched





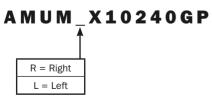
SIDE PROFILE H 101 mm Wi		WHITE	GRAY	STAINLESS	вох	PALLET
FUTURA	F70			STEEL		
Runner length 250 mm		AMUM _ X10240GP	AMUM _ XG0240GP	AMUM _ XS0240GP	12 pcs.	360 pcs.
Runner length 300 mm		AMUM _ X10290GP	AMUM _ XG0290GP	AMUM _ XS0290GP	12 pcs.	360 pcs.
Runner length 350 mm	Runner length 350 mm	AMUM _ X10340GP	AMUM _ XG0340GP	AMUM _ XS0340GP	12 pcs.	360 pcs.
Runner length 400 mm	Runner length 400 mm	AMUM _ X10390GP	AMUM _ XG0390GP	AMUM _ XS0390GP	12 pcs.	240 pcs.
Runner length 450 mm	Runner length 450 mm	AMUM _ X10440GP	AMUM _ XG0440GP	AMUM _ XS0440GP	12 pcs.	240 pcs.
Runner length 500 mm	Runner length 500 mm	AMUM _ X10490GP	AMUM _ XG0490GP	AMUM _ XS0490GP	12 pcs.	240 pcs.
Runner length 550 mm	Runner length 550 mm	AMUM _ X10540GP	AMUM _ XG0540GP	AMUM _ XS0540GP	12 pcs.	180 pcs.
Runner length 600 mm	Runner length 600 mm	AMUM _ X10590GP	AMUM _ XG0590GP	AMUM _ XS0590GP	12 pcs.	180 pcs.
	Runner length 650 mm	AMUM _ X10640GP	AMUM _ XG0640GP	AMUM _ XS0640GP	12 pcs.	120 pcs.
	Runner length 700 mm	AMUM _ X10690GP	AMUM _ XG0690GP	AMUM _ XS0690GP	12 pcs.	120 pcs.
	Runner length 750 mm	AMUM _ X10740GP	AMUM _ XG0740GP	AMUM _ XS0740GP	12 pcs.	120 pcs.

SIDE PROFILE H 178 mm		WHITE	GRAY	STAINLESS	вох	PALLET
FUTURA	F70			STEEL		
Runner length 250 mm		AMUA _ X10240GP	AMUA _ XG0240GP	AMUA _ XS0240GP	12 pcs.	216 pcs.
Runner length 300 mm		AMUA _ X10290GP	AMUA _ XG0290GP	AMUA _ XS0290GP	12 pcs.	216 pcs.
Runner length 350 mm	Runner length 350 mm	AMUA _ X10340GP	AMUA _ XG0340GP	AMUA _ XS0340GP	12 pcs.	216 pcs.
Runner length 400 mm	Runner length 400 mm	AMUA _ X10390GP	AMUA _ XG0390GP	AMUA _ XS0390GP	12 pcs.	144 pcs.
Runner length 450 mm	Runner length 450 mm	AMUA _ X10440GP	AMUA _ XG0440GP	AMUA _ XS0440GP	12 pcs.	144 pcs.
Runner length 500 mm	Runner length 500 mm	AMUA _ X10490GP	AMUA _ XG0490GP	AMUA _ XS0490GP	12 pcs.	144 pcs.
Runner length 550 mm	Runner length 550 mm	AMUA _ X10540GP	AMUA _ XG0540GP	AMUA _ XS0540GP	12 pcs.	108 pcs.
Runner length 600 mm	Runner length 600 mm	AMUA _ X10590GP	AMUA _ XG0590GP	AMUA _ XS0590GP	12 pcs.	108 pcs.
	Runner length 650 mm	AMUA _ X10640GP	AMUA _ XG0640GP	AMUA _ XS0640GP	12 pcs.	72 pcs.
	Runner length 700 mm	AMUA _ X10690GP	AMUA _ XG0690GP	AMUA _ XS0690GP	12 pcs.	72 pcs.
	Runner length 750 mm	AMUA _ X10740GP	AMUA _ XG0740GP	AMUA _ XS0740GP	12 pcs.	72 pcs.

SIDE PROFIL	.E H 237 mm	WHITE	GRAY	STAINLESS	вох	PALLET
FUTURA	F70			STEEL		
Runner length 250 mm		AMUH _ X10240GP	AMUH _ XG0240GP	AMUH _ XS0240GP	12 pcs.	216 pcs.
Runner length 300 mm		AMUH _ X10290GP	AMUH _ XG0290GP	AMUH _ XS0290GP	12 pcs.	216 pcs.
Runner length 350 mm	Runner length 350 mm	AMUH _ X10340GP	AMUH _ XG0340GP	AMUH _ XS0340GP	12 pcs.	216 pcs.
Runner length 400 mm	Runner length 400 mm	AMUH _ X10390GP	AMUH _ XG0390GP	AMUH _ XS0390GP	12 pcs.	144 pcs.
Runner length 450 mm	Runner length 450 mm	AMUH _ X10440GP	AMUH _ XG0440GP	AMUH _ XS0440GP	12 pcs.	144 pcs.
Runner length 500 mm	Runner length 500 mm	AMUH _ X10490GP	AMUH _ XG0490GP	AMUH _ XS0490GP	12 pcs.	144 pcs.
Runner length 550 mm	Runner length 550 mm	AMUH _ X10540GP	AMUH _ XG0540GP	AMUH _ XS0540GP	12 pcs.	108 pcs.
Runner length 600 mm	Runner length 600 mm	AMUH _ X10590GP	AMUH _ XG0590GP	AMUH _ XS0590GP	12 pcs.	108 pcs.
	Runner length 650 mm	AMUH _ X10640GP	AMUH _ XG0640GP	AMUH _ XS0640GP	12 pcs.	72 pcs.
	Runner length 700 mm	AMUH _ X10690GP	AMUH _ XG0690GP	AMUH _ XS0690GP	12 pcs.	72 pcs.
	Runner length 750 mm	AMUH _ X10740GP	AMUH _ X10740GP	AMUH _ XS0740GP	12 pcs.	72 pcs.

SIDE PROFI	LE H 75 mm	WHITE	GRAY	STAINLESS	вох	PALLET
FUTURA	F70			STEEL		
Runner length 250 mm		AMUB _ X10240GP	AMUB _ XG0240GP	AMUB _ XS0240GP	12 pcs.	360 pcs.
Runner length 300 mm		AMUB _ X10290GP	AMUB _ XG0290GP	AMUB _ XS0290GP	12 pcs.	360 pcs.
Runner length 350 mm	Runner length 350 mm	AMUB _ X10340GP	AMUB _ XG0340GP	AMUB _ XS0340GP	12 pcs.	360 pcs.
Runner length 400 mm	Runner length 400 mm	AMUB _ X10390GP	AMUB _ XG0390GP	AMUB _ XS0390GP	12 pcs.	240 pcs.
Runner length 450 mm	Runner length 450 mm	AMUB _ X10440GP	AMUB _ XG0440GP	AMUB _ XS0440GP	12 pcs.	240 pcs.
Runner length 500 mm	Runner length 500 mm	AMUB _ X10490GP	AMUB _ XG0490GP	AMUB _ XS0490GP	12 pcs.	240 pcs.
Runner length 550 mm	Runner length 550 mm	AMUB _ X10540GP	AMUB _ XG0540GP	AMUB _ XS0540GP	12 pcs.	180 pcs.
Runner length 600 mm	Runner length 600 mm	AMUB _ X10590GP	AMUB _ XG0590GP	AMUB _ XS0590GP	12 pcs.	180 pcs.
	Runner length 650 mm	AMUB _ X10640GP	AMUB _ XG0640GP	AMUB _ XS0640GP	12 pcs.	120 pcs.
	Runner length 700 mm	AMUB _ X10690GP	AMUB _ XG0690GP	AMUB _ XS0690GP	12 pcs.	120 pcs.
	Runner length 750 mm	AMUB _ X10740GP	AMUB _ XG0740GP	AMUB _ XS0740GP	12 pcs.	120 pcs.

Part number composition (example):



4-Sided Internal Drawer - Part numbers and packaging

FRONT PANEL ADAPTERS AND COVERS RIGHT/LEFT **HEIGHT LINEABOX SIDE FRONT PANEL** H 75 mm **PART NUMBER FINISH** BOX **PART NUMBER FINISH** BOX AMABPE1F WHITE **AMFLP411062F** WHITE 3 pairs 6 pcs. **AMABPEGF GRAY** 3 pairs AMFLP4G1062F GRAY 6 pcs. STAINLESS STEEL STAINLESS STEEL **AMABPESF** 3 pairs AMFLP4S1062F 6 pcs. 一 H 101 mm **PART NUMBER FINISH BOX PART NUMBER FINISH BOX** AMAMPE1F WHITE 3 pairs **AMFLP411062F** WHITE 6 pcs. **AMAMPEGF GRAY** AMFLP4G1062F **GRAY** 3 pairs 6 pcs. STAINLESS STEEL STAINLESS STEEL AMFLP4S1062F **AMAMPESF** 3 pairs 6 pcs. 匝 H 178 mm **PART NUMBER FINISH** BOX **PART NUMBER FINISH** BOX AMAAPE1F WHITE 3 pairs **AMFLP411062F** WHITE 6 pcs. GRAY 6 pcs. **AMAAPEGF GRAY** 3 pairs AMFLP4G1062F STAINLESS STEEL STAINLESS STEEL **AMAAPESF** AMFLP4S1062F 3 pairs 6 pcs. **FINISH BOX PART NUMBER AMBFP411062F** WHITE 6 pcs. AMBFP4G1062F **GRAY** 6 pcs. STAINLESS STEEL AMBFP4S1062F 6 pcs.

4-Sided Internal Drawer - With 8 mm thick insert - Part numbers and packaging

HEIGHT LINEABOX SIDE	FRONT PAN COVER	EL ADAPTI S RIGHT/L		FROI	NT PANEL	
H 101 mm	PART NUMBER	FINISH	вох	PART NUMBER	FINISH	вох
	AMAMVE1F	WHITE	3 pairs	AMFLV411062F	WHITE	6 pcs.
	AMAMVEGF	GRAY	3 pairs	AMFLV4G1062F	GRAY	6 pcs.
	AMAMVESF	STAINLESS STEEL	3 pairs	AMFLV4S1062F	STAINLESS STEEL	6 pcs.
	128			Gasket included. Inserts not included	d.	198
H 178 mm	PART NUMBER	FINISH	вох	PART NUMBER	FINISH	вох
	AMAAVE1F	WHITE	3 pairs	AMFLV411062F	WHITE	6 pcs.
	AMAAVEGF	GRAY	3 pairs	AMFLV4G1062F	GRAY	6 pcs.
	AMAAVESF	STAINLESS STEEL	3 pairs	AMFLV4S1062F	STAINLESS STEEL	6 pcs.
	203			Gasket included. Inserts not included	d.	19



Finishes

White COLOR CODE = 1




Gray
COLOR CODE = G





Stainless steel
COLOR CODE = S





Notes	



Notes	



SALICE CANADA INC.

3500 RIDGEWAY DRIVE, UNIT#1
MISSISSAUGA, ONTARIO, L5L 0B4
TEL. 905 820 8787
FAX. 905 820 7226
info.salice@salicecanada.com
www.salicecanada.com



Digital contents