



# PIN

Personalisation and complete versatility. Pin is an innovative and revolutionary display storage system that allows the most flexible and creative arrangement of bottles, knives, shelves, items of clothing and accessories. The elegant, design-oriented and highly refined Pin has streamlined aesthetics and easy, quick and intuitive assembly. The Pin brackets can be moved easily and positioned anywhere with an ingenious fixing system that is extremely strong and stable. Available in aluminium and titanium finishes, complementing all kinds of room settings, furniture and applications, Pin features a special surface treatment with soft touch effect. This treatment optimises the functionality of the system by acting as a non-slip coating to keep the stored objects secure and stable on the brackets. The velvety soft touch surface treatment enhances Pin's aesthetic value, making its design even more innovative and user-friendly.

SALICE







Above: the Pin Wine supports are fixed in tiered pairs, each pair carrying up to 3 bottles. This solution allows the secure and flexible arrangement of several bottles.




On the right: the highly flexible and innovative combination of the Pin Wine brackets creates "made-to-measure" arrangements, using both standard, small and even "magnum" bottles.


On the far right: thanks to its versatility, Pin Wine can also be used to create bespoke arrangements to integrate into kitchen units.













Pin Wine can also be fitted with an optional information label, onto which wine description and characteristics can be inscribed.


The label perfectly integrates with the display storage system.















The Pin Knife system fixed on a wood panel presents a highly functional and secure storage system for cook's knives.

Pin Knife enables kitchen knives of any shape and size to be arranged in the most functional and personal way.

Thanks to this arrangement, the knives are easily accessible while cooking and the wood panel gives an additional aesthetic value.

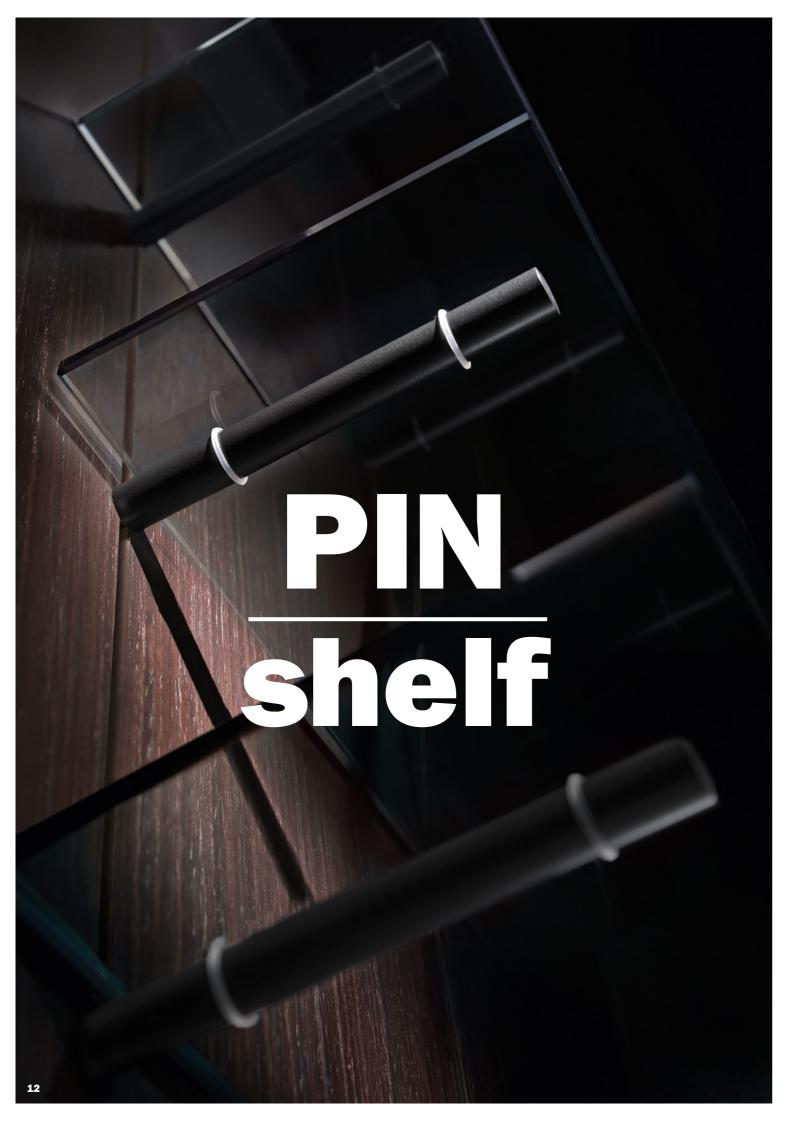
The innovative compression spring mechanism allows the blades of the knives to be held securely and stably.


















Also Pin Shelf permits the most creative and flexible arrangements of shelves of any material, which can be positioned at any height desired.












The system can also be used with the profiles fixed directly to the wall.




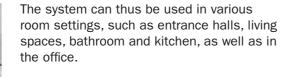







The Pin Hang system allows the orderly and functional arrangement of multiple items, such as coats, scarves, hats, accessories and different things of everyday usage.







The assembly is extremely easy and intuitive.



Pin Hang can be fixed both on surface-mounted and recessed profiles.







Pin Hang is totally customisable with an infinite number of possible combinations. The system can be arrayed vertically and horizontally, thus enabling it to be adapted to all kinds of room settings and spaces.



Pin Wine Wine bottles display storage system

**DOBPXXK** = Aluminium finish **DOBPXXT** = Titanium finish

Soft touch treatment for greater stability of the stored objects.

PACKING: boxes 12 pcs

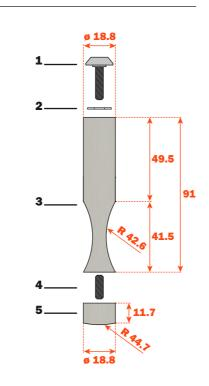
- 1) Anchor bolt
- 2) Gasket
- 3) Bracket
- 4) Connecting item
- 5) Cap

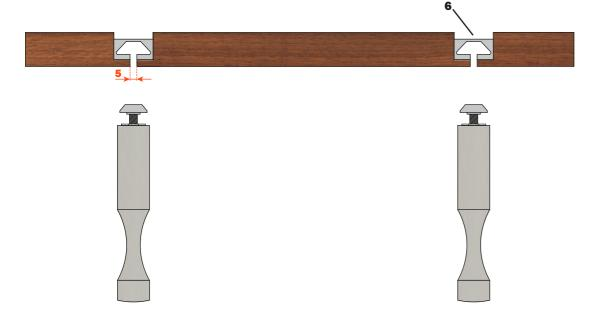
**DOB3LU300P** = Aluminium finish **DOB3LU300T** = Titanium finish

**PACKING:** boxes 16 pcs 6) Profile length: 3 metres

The profiles can be surface-mounted or recessed into wall systems. Screws for the profile fixing to be ordered separately. Please see page 27.

Maximum weight carried by one pair of Pin Wine: 3,5 kg.







# **ACCESSORIES**

### **Information label**

Wine bottles display storage system

**DOB4XXK** = Aluminium finish **DOB4XXT** = Titanium finish

Soft touch treatment.

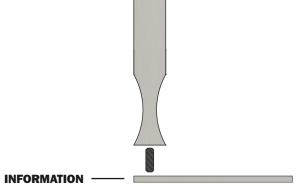
PACKING: boxes 12 pcs

Information label onto which wine description and characteristics can be inscribed.

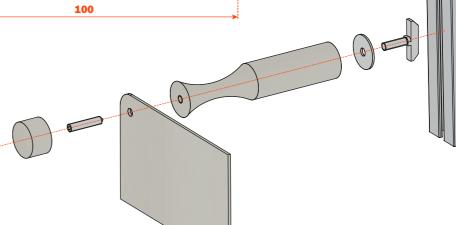
Dimensions: 100x60 mm







23



**LABEL** 



# **COMPONENT PARTS**

Pin Knife Knives display storage system

**DOKPXXK** = Aluminium finish **DOKPXXT** = Titanium finish

Soft touch treatment for greater stability of the stored objects.

PACKING: boxes 12 pcs

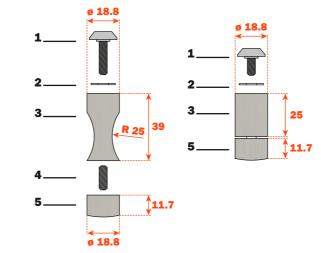
- 1) Anchor bolt
- 2) Gasket
- 3) Bracket
- 4) Connecting item
- 5) Cap

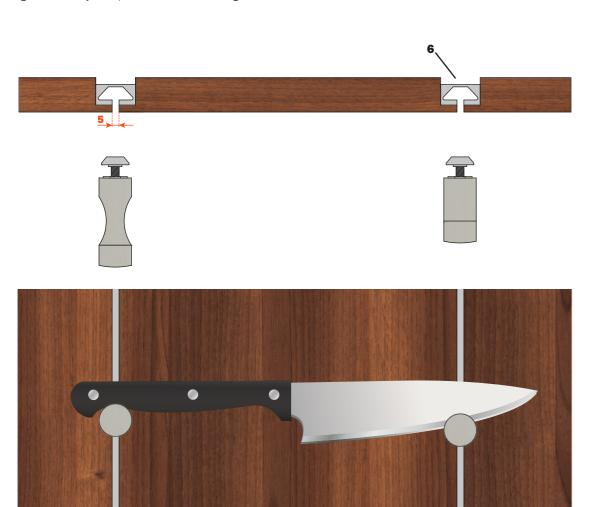
**DOB3LU300P** = Aluminium finish **DOB3LU300T** = Titanium finish

**PACKING:** boxes 16 pcs 6) Profile length: 3 metres

The profiles can be surface-mounted or recessed into wall systems. Screws for the profile fixing to be ordered separately. Please see page 27.

Maximum weight carried by one pair of Pin Knife: 15 kg.





# **COMPONENT PARTS**

Pin Shelf Shelves display storage system

DOCPXXK = Aluminium finish

**DOCPXXT** = Titanium finish

Soft touch treatment for greater stability of the stored objects.

PACKING: boxes 12 pcs

- 1) Anchor bolt
- 2) Gasket
- 3) Bracket
- 4) 0-ring

**DOB3LU300P** = Aluminium finish **DOB3LU300T** = Titanium finish

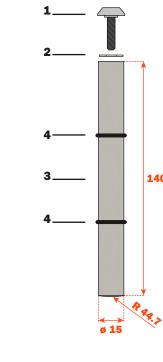
PACKING: boxes 16 pcs

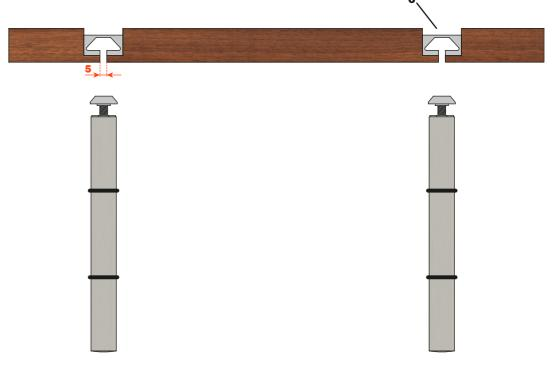
6) Profile length: 3 metres

The profiles can be surface-mounted or recessed into wall systems. Screws for the profile fixing to be ordered separately. Please see page 27.

Maximum weight carried by one pair of Pin Shelf: 7,5 kg.

Shelves with a maximum depth of 160 mm are highly recommended.







# **COMPONENT PARTS**

## **Pin Hang**

Display storage system for items of clothing and accessories

**DOHPXXK** = Aluminium finish

**DOHPXXT** = Titanium finish

Soft touch treatment for greater stability of the stored objects.

PACKING: boxes 12 pcs

- 1) Anchor bolt
- 2) Gasket
- 3) Bracket
- 4) Connecting item
- 5) Cap

**DOB3LU300P** = Aluminium finish

**D0B3LU300T** = Titanium finish

PACKING: boxes 16 pcs

6) Profile length: 3 metres

The profiles can be surface-mounted or recessed into wall systems. Screws for the profile fixing to be ordered separately. Please see page 27.

Maximum weight carried by one Pin Hang: 10 kg.



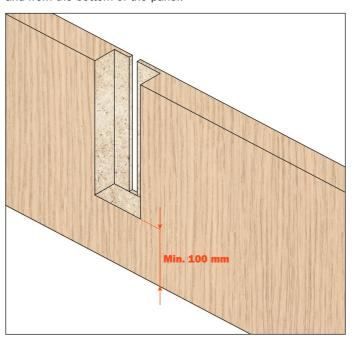


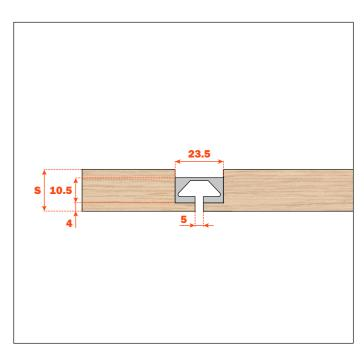
# **TECHNICAL INFORMATION**

## **Wood panelling with recessed profiles**

When machining the wood panelling, leave 100 mm from the top and from the bottom of the panel.

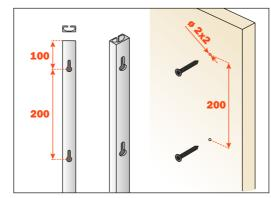
Dimensions for machining the wood panelling.

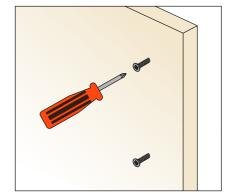


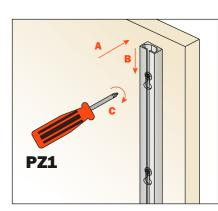


## **Surface-mounted profiles**

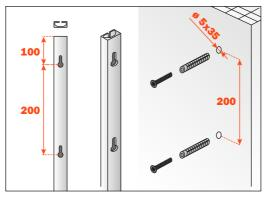
Drilling the wood panel to fix the surface-mounted profile.

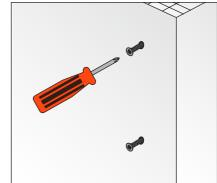


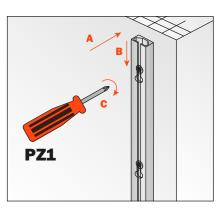




Drilling the wall to fix the surface-mounted profile.



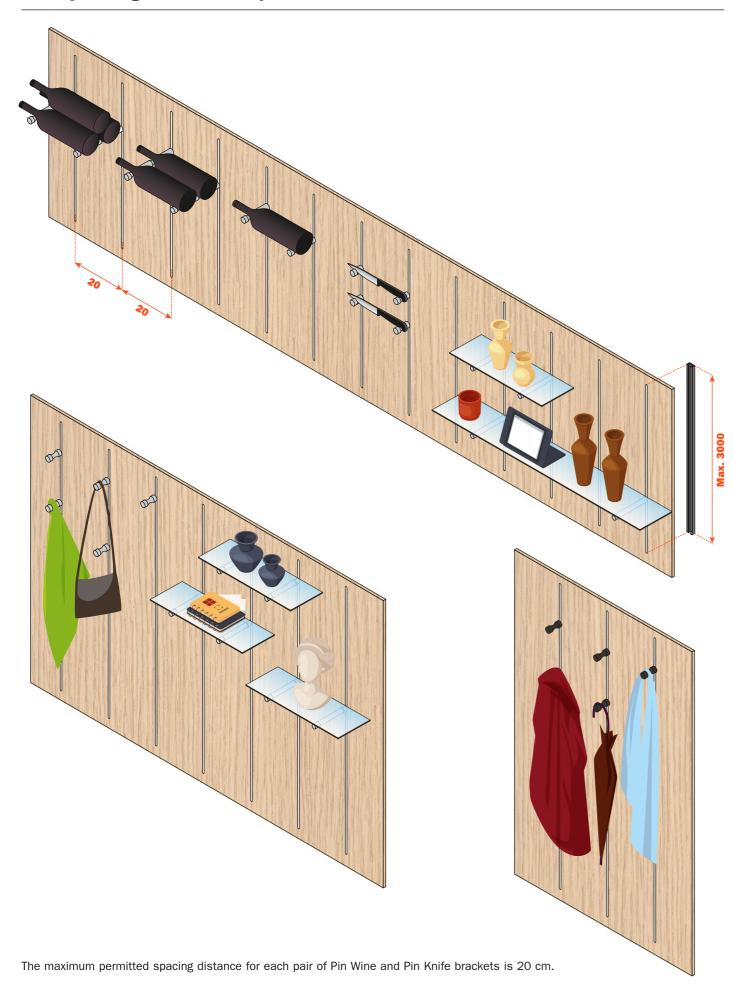


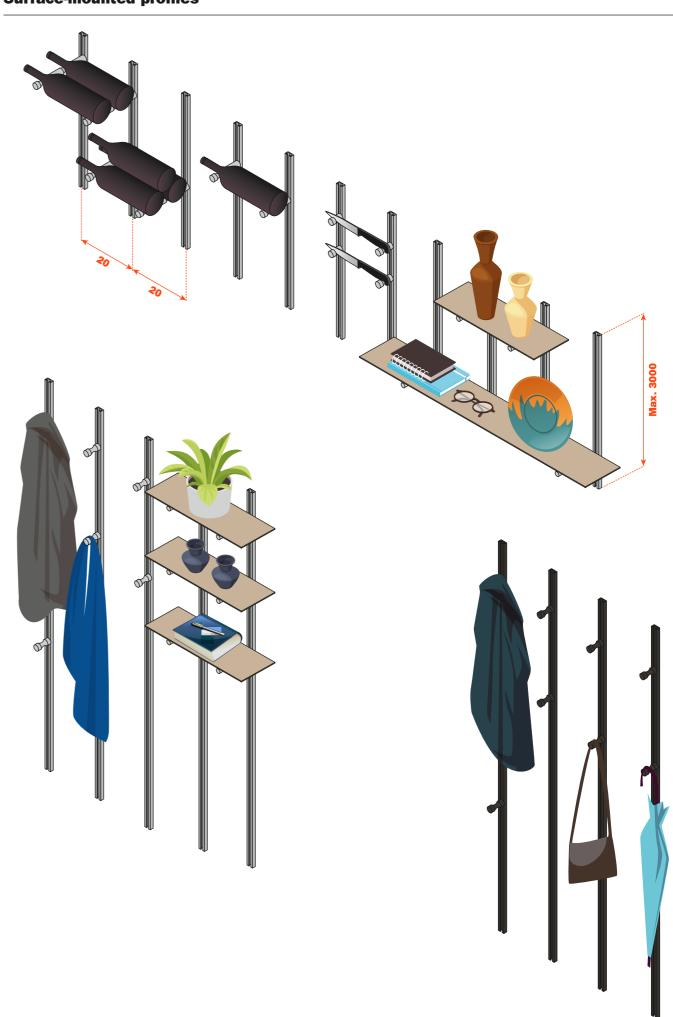


## **SCREWS PACKING**

**V073X205MP:** screws for profile with aluminium finish (240 screws for wood panel, 240 screws with wall plugs) **V073X206MP:** screws for profile with titanium finish (240 screws for wood panel, 240 screws with wall plugs)

# **Wood panelling with recessed profiles**





Notes	

# **ARTURO SALICE S.p.A.**

VIA PROVINCIALE NOVEDRATESE, 10 22060 NOVEDRATE (COMO) ITALIA TEL. 031 790424 - FAX 031 791508 info.salice@salice.com - www.salice.com

#### **DEUTSCHE SALICE GMBH**

RUDOLF DIESEL STR. 10 74382 NECKARWESTHEIM TEL. 07133 9807-0 FAX. 07133 9807-16 info.salice@deutschesalice.de www.salice.com

### **DEUTSCHE SALICE GMBH**

RINGSTRASSE 36/A30 CENTER 32584 LÖHNE TEL. 05731 15608-0 FAX. 05731 15608-10 vknord@deutschesalice.de www.salice.com

#### SALICE UK LTD.

KINGFISHER WAY HINCHINGBROOKE BUSINESS PARK HUNTINGDON CAMBS PE 29 6FN TEL. 01480 413831 FAX. 01480 451489 info.salice@saliceuk.co.uk www.salice.com

#### **SALICE FRANCE S.A.R.L.**

285 RUE DE GOA ZAC LES 3 MOULINS 06600 ANTIBES TEL. 0493 330069 FAX. 0493 330141 info.salice@salicefrance.com www.salice.com

## SALICE ESPAÑA, S.L.U.

C/ AIGUAFREDA 4, P.I. AMÉTLLA PARK 08480 L'AMETLLA DEL VALLÈS (BARCELONA) TEL. 0034 938 46 88 61 info.salice@saliceespana.es www.salice.com

# **SALICE PORTUGAL UNIP. LDA**

SHOWROOM:

TV SÁ E MELO 161 FA 4470-116 MAIA – PORTO TEL: 00351 224 154 221 Info@saliceportugal.pt www.salice.com ARMAZÉM: VIA ROTA DOS MÓVEIS I 399 4585-325 GANDRA

#### **SALICE CHINA** (SHANGHAI) CO. LTD.

1st FLOOR, B1 BLDG 928 MINGZHU ROAD XUJING, QINGPU DISTRICT SHANGHAI 201702 - CHINA TEL. 021 3988 9880 FAX. 021 3988 9882 info.salice@salicechina.com www.salicechina.com

#### **SALICE INDIA PVT. LTD.**

1001 & 1002, 10TH FLOOR, CENTRUM, PLOT NO. C-3, OPP. WAGLE PRABHAG SAMITI OFFICE, MIDC AREA, WAGLE INDUSTRIAL ESTATE, THANE - 400604, MAHARASHTRA TEL. 022 20812050 info@saliceindia.com www.salice.com

#### **SALICE CANADA INC.**

3500 RIDGEWAY DRIVE, UNIT#1 MISSISSAUGA, ONTARIO, L5L 0B4 TEL. 905 820 8787 FAX. 905 820 7226 info.salice@salicecanada.com www.salicecanada.com

#### **SALICE AMERICA INC.**

2123 CROWN CENTRE DRIVE CHARLOTTE NC. 28227 TEL. 704 841 7810 FAX. 704 841 7808 info.salice@saliceamerica.com www.saliceamerica.com

