

# Progressa**+** Shelf Push

## SALICE

### Progressa - Concealed undermount Shelf runner - Full-extension Shelf Push

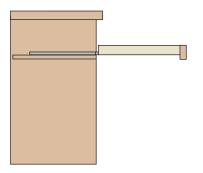
Full-extension runner attached to the shelf by clips.



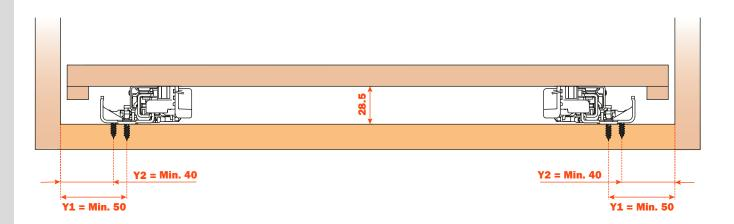
Push: the opening system for handle-less drawers is fully integrated in the runner. A slight pressure of the drawer front is enough for the drawer to open.

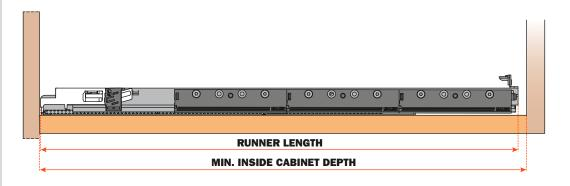
#### **Product features**

- 50 kg Dynamic load capacity
- Full extension with a synchronized mechanism
- Available in lengths ranging from 350 mm to 500 mm in 50 mm increments
- Integrated Push opening system
- Safety system that prevents the shelves from turning over
- Tool free height adjustments +2.5 mm
- Tool free depth adjustments +/- 3 mm
- Tool free side adjustments +/- 1.5 mm
- Optional: Push Synchronizer
- The shelf is held in the closed position
- Finish: bright zinc-plated
- 100% Made in Italy



#### **Dimensions**







## **Part number**



BASIC PART NUMBER	RUNNER LENGTH (LN) mm	MIN. DEPTH OF THE CABINET (PM) mm
G7E6Q350XXF6	350	360
G7E6Q400XXF6	400	410
G7E6Q450XXF6	450	460
G7E6Q500XXF6	500	510



AFCGXX3B Right and left

PACKING 2 boxes = 100 pcs right and 100 pcs left