

# Progressa**+** Push



## SALICE

## **Progressa +** - Full extension runner for 13 mm to 16 mm drawer material thickness **Push**

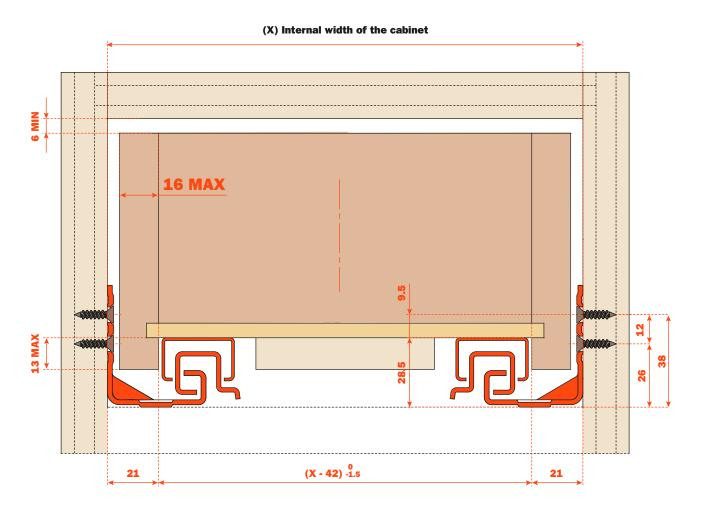


### PUSH: THE OPENING SYSTEM FOR HANDLE-LESS DRAWERS IS FULLY INTEGRATED IN THE RUNNER. A SLIGHT PRESSURE OF THE DRAWER FRONT IS ENOUGH FOR THE DRAWER TO OPEN.

#### **Product features**

- 70 kg Dynamic load capacity
- Available in the full range of lengths from 350 mm to 750 mm in 50 mm increments
- Full extension with a synchronized mechanism
- Integrated Push opening system
- Elongated holes for depth and height adjustment
- Adjustable clips allow for easy drawer insertion and removal
- The drawer is latched when closed
- Frameless or blocked out face frame applications
- Tool free height adjustments + 2.5 mm
- Tool free depth adjustments +/- 3 mm
- Tool free side adjustments +/- 1.5 mm
- Optional:
- tool free tilt adjustment +3 mm
- Push Synchronizer
- 13 mm to 16 mm drawer material thickness
- Compatible with Lineabox Easy drawers
- Finish: bright zinc-plated
- 100% Made in Italy

#### **Dimensions**






### Part number



BASIC PART NUMBER	RUNNER LENGTH (LN) mm	MIN. DEPTH OF THE CABINET (PM) mm
G7E6P350XXF6	350	360
G7E6P400XXF6	400	410
G7E6P450XXF6	450	460
G7E6P500XXF6	500	510
G7E6P550XXF6	550	560
G7E6P600XXF2	600	610
G7E6P650XXF2	650	660
G7E6P700XXF2	700	710
G7E6P750XXF2	750	760



\_\_\_\_

### AFCGXX3B Right and left

PACKING 2 boxes = 100 pcs right and 100 pcs left

## SALICE

# **Progressa -** Full extension runner for 18-19 mm drawer material thickness **Push**

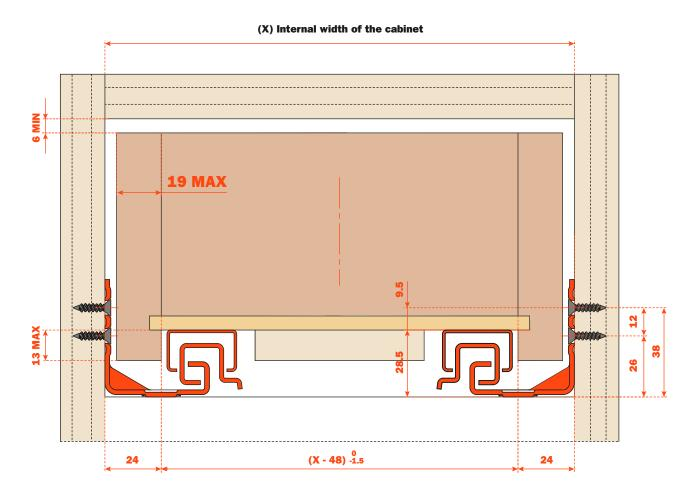


### PUSH: THE OPENING SYSTEM FOR HANDLE-LESS DRAWERS IS FULLY INTEGRATED IN THE RUNNER. A SLIGHT PRESSURE OF THE DRAWER FRONT IS ENOUGH FOR THE DRAWER TO OPEN.

#### **Product features**

- 70 kg Dynamic load capacity
- Available in the full range of lengths from 350 mm to 750 mm in 50 mm increments
- Full extension with a synchronized mechanism
- Integrated Push opening system
- Elongated holes for depth and height adjustment
- Adjustable clips allow for easy drawer insertion and removal
- The drawer is latched when closed
- Frameless or blocked out face frame applications
- Tool free height adjustments + 2.5 mm
- Tool free depth adjustments +/- 3 mm
- Tool free side adjustments +/- 1.5 mm
- Optional:
- tool free tilt adjustment +3 mm
- Push Synchronizer
- 18-19 mm drawer material thickness
- Compatible with Lineabox Easy drawers
- Finish: bright zinc-plated
- 100% Made in Italy

#### **Dimensions**





### Part number



BASIC PART NUMBER	RUNNER LENGTH (LN) mm	MIN. DEPTH OF THE CABINET (PM) mm
G7E9P350XXF6	350	360
G7E9P400XXF6	400	410
G7E9P450XXF6	450	460
G7E9P500XXF6	500	510
G7E9P550XXF6	550	560
G7E9P600XXF2	600	610
G7E9P650XXF2	650	660
G7E9P700XXF2	700	710
G7E9P750XXF2	750	760



\_\_\_\_

### AFCGXX3B Right and left

PACKING 2 boxes = 100 pcs right and 100 pcs left