Futura Smove 61550 - Concealed runner

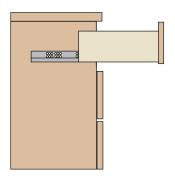


Part-extension runner fixed to the drawer by clip.

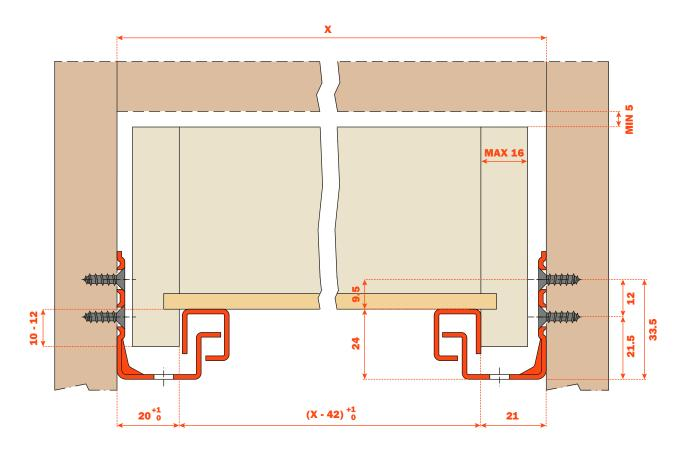
Smove: fully integrated in the runner, decelerates the closing action of the drawer.

Product features

- Dynamic load capacity N 294 (Kg 30).
- Smove decelerated closing.
- Safety system that prevents the drawers from turning over.
- Drawer height adjustment +2,5 mm.
- The drawer is maintained parallel with the cabinet side during opening.
- Compatible with ART. 65550.
- Finish: bright zinc-plated.



Dimensions



Part number




To be screw fixed Screw TSP ø 3.5 mm

BASIC PART NUMBER	RUNNER LENGTH (LN)	=	MIN. DEPTH OF THE CABINET (PM)
1061550250200	250		250
1061550270200	270		270
1061550300200	300		300
1061550350200	350		350
1061550400200	400		400
1061550450200	450		450
1061550470200	470		470
1061550500200	500		500
1061550550200	550		550
1061550600200	600		600

Fixing the drawer onto the runners

Clip 1071000010100

Detail of the clip with tool free integrated height adjustment.



Detail of the Smove system integrated into the runner which allows the decelerated closing of the drawers.

