SALICE

Futura Smove 65550 - Concealed runner

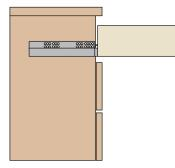


Full-extension runner fixed to the drawer by clip.

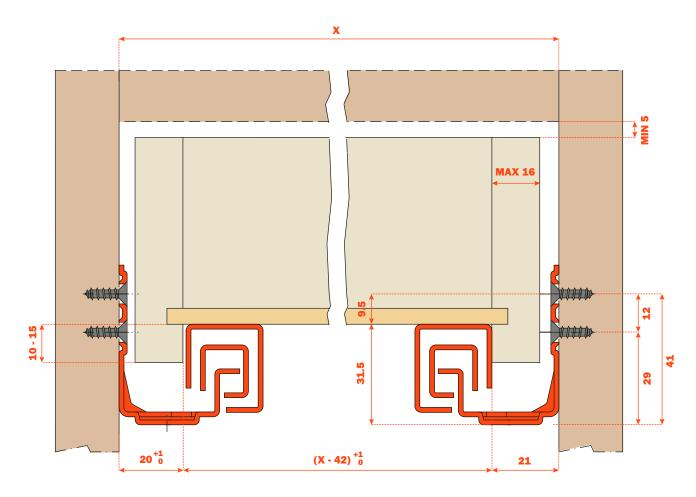
Smove: fully integrated in the runner, decelerates the closing action of the drawer.

Product features

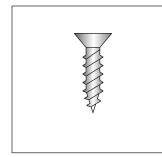
- Dynamic load capacity N 294 (Kg 30).
- Smove decelerated closing.
- Safety system that prevents the drawers from turning over.
- Drawer height adjustment +2.5 mm with clip 10 710.
- Drawer height adjustment +2.5 mm, side adjustment ± 1.5 mm, depth adjustment ± 2 mm with clip 10 750.
- The drawer is maintained parallel with the cabinet side during opening.
- Compatible with ART. 61550.
- Finish: bright zinc-plated.



Dimensions



Part number




To be screw fixed Screw TSP ø 3.5 mm

BASIC PART NUMBER	RUNNER LENGTH (LN)	MIN. DEPTH OF THE CABINET (PM)
1065550250200	250	260
1065550270200	270	280
1065550300200	300	310
1065550350200	350	360
1065550400200	400	410
1065550450200	450	460
1065550470200	470	480
1065550500200	500	510
1065550550200	550	555
1065550600200	600	605

Fixing the drawer onto the runners

Clip 1071000010100

Detail of the clip with tool free integrated height adjustment.



Clip 1075000010100

Detail of the tool free integrated 3-way adjustment clip (height, depth and side adjustment).

